STATISTICAL LITERACY WORKING WITH JOURNALISTS AND THE MEDIA



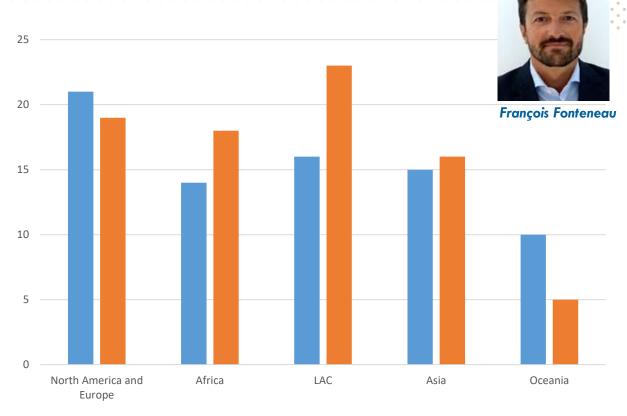
6 September 2019 www.paris21.org



François Fonteneau

Measuring use of statistics in newspapers articles

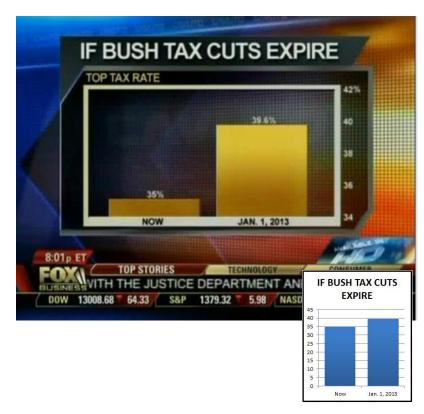
https://paris21.org/statistical-literacy-2019



Score in 2016 Score in 2018



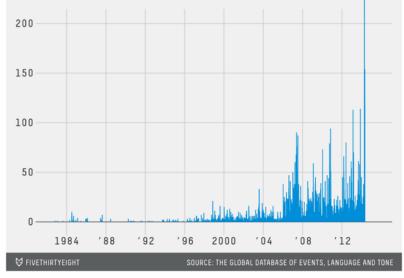
It matters – well-known examples



François Fonteneau

Abduction Trends

Daily kidnappings in Nigeria, 1982-2014



Data work in the media today

The scale of the leak

Volume of data compared to previous leaks

1,7 GB

Cablegate/Wikileaks (2010)

260 GB

Offshore Leaks/ICIJ (2013)

Image: Cablegate/Wikileaks (2010)

4 GB

Luxemburg Leaks/ICIJ (2014)

3,3 GB

Swiss Leaks/ICIJ (2015)

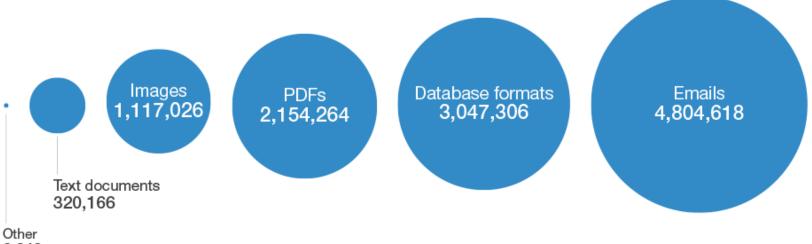
Contraction of the second seco

François Fonteneau

What's in the Panama Papers leak?

2.6 terabytes containing 11.5 million documents

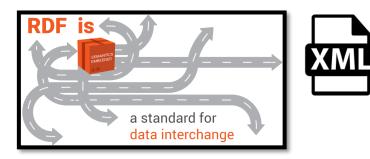
François Fonteneau



2,242







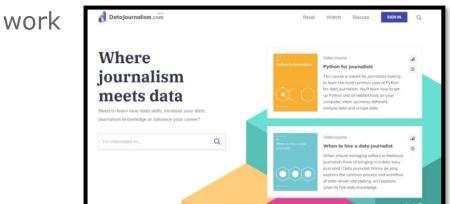



Understand the media needs

- Make data open
- Explain it !!! Metadata and dataviz key
- Release calendars and proactive communication

P21 strengthening the capacity of media to work with official statistics

- Leverage interest to show the value of official statistics
- Scale on-the-job trainings: gender data
- Create incentives for joint









François Fonteneau

