

Expert Group on International Merchandise Trade Statistics First meeting New York, 3-6 December 2007

Country Presentation **Ukraine** 

Item 11: Partner country



## **UKRAINE PRACTICE**

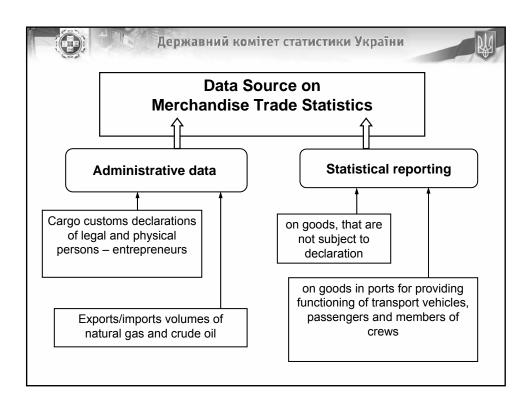
## MERCHANDISE TRADE STATISTICS

### IMPORTS – COUNTRY OF ORIGIN (COUNTRY OF DEPARTURE)

### Vadym Pischeiko

First Deputy Chairman, State Statistics Committee of Ukraine

3-6 December 2007, New York





#### Державний комітет статистики України



### **Coverage of Merchandise Trade Statistics in Ukraine**

#### **□** Volume of Ukraine's exports includes:

- exported goods under custom procedure;
- > goods for processing;
- re-exported goods;
- goods placed for sale at duty–free shops;
- temporary exported goods for one year or longer;
- goods for supporting transport vehicles functioning, needs of passengers and members of crews;
- > humanitarian and technical aid;
- payments on energy resources.

### **□** Volume of Ukraine's imports includes:

- imported goods under customs procedure;
- goods for processing:
- re-imported goods;
- goods placed under the special customs zone mode;
- temporary imported goods for one year or longer;
- goods for supporting transport vehicles functioning, needs of passengers and members of crews;
- humanitarian and technical aid;
- > payments on energy resources.



Державний комітет статистики України



## Goods that are not Subject to Reporting in Ukraine's Merchandise Trade

### ☐ Volume of Ukraine's exports/imports does not cover:

- > transit trade;
- ➤ commodities valued less than fixed in statistical threshold (for legal persons and physical persons-entrepreneurs 100 EUR, for physical persons 200 EUR);
- > goods temporary exported/imported at least one year duration;
- > leasing (charter flights);
- > transport equipment for which the ownership is not changed and used on the country territory less than one year;
- > commodities temporary exported/imported not for sale;
- > supplies to the country enclaves;
- fixed assets repairs.



## Державний комітет статистики України

# Discrepancy in Mirror Data of Ukraine's Imports and Exports of Some EU Countries

(mln. USD)

		(111111. 00D			
	2001	2004	2005	2006	
EU (25)	-1 463	-3 358	-4 284	<b>-</b> 6 744	
of which:					
Germany	-385	-927	-1 139	<b>–1</b> 899	
Italy	-216	-479	-556	-623	
Poland	-552	-1 015	-1 182	-1 872	
Hungary	-37	-142	-249	-530	
Netherlands	-74	-324	-599	<b>–717</b>	



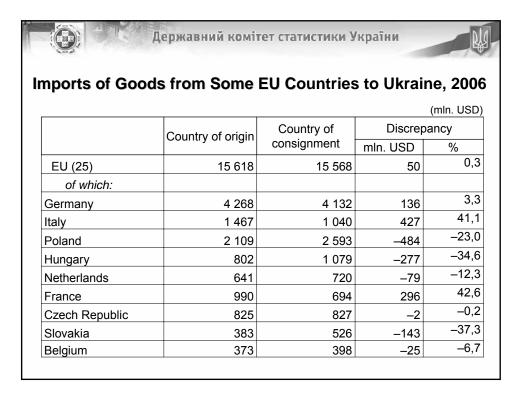
### Державний комітет статистики України

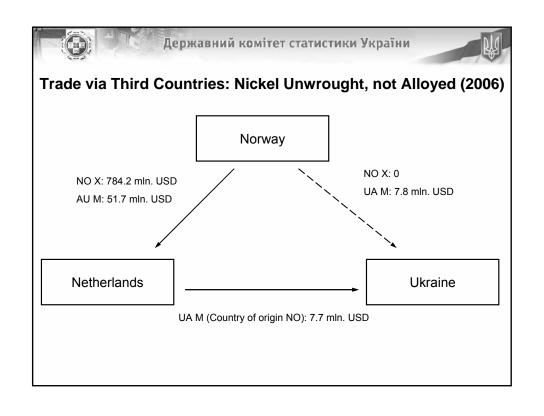



# Mirror Statistics of Exports in Some EU Countries and Imports of Ukraine, 2006

(mln. USD)

	Exports of partner country	Imports of Ukraine	Discrepancy
EU (25)	22 362	15 618	6 744
of which:			
Germany	6 168	4 268	1 900
Italy	2 090	1 467	623
Poland	3 981	2 109	1 872
Hungary	1 333	802	531
Netherlands	1 358	641	717
France	988	990	-2
Czech Republic	1 019	825	194
Slovakia	529	383	146
Belgium	606	373	233







## Thanks for attention