Statistics on Refugees. Examples from a National Statistical Office

Vebjørn Aalandslid - Division for Development Cooperation vaa@ssb.no



Outline - Statistics on refugees in Norway

- What is the role of the statistical office?
- Definitions / Sources
- Some statistical examples
 - Demography how many and from where?
 - Living conditions
 - How do refugees fare in the Norwegian labour market compared to other immigrant groups and to persons without an immigrant background?

Division of labour on asylum/refugee statistics

The Norwegian Directorate of Immigration (DI)

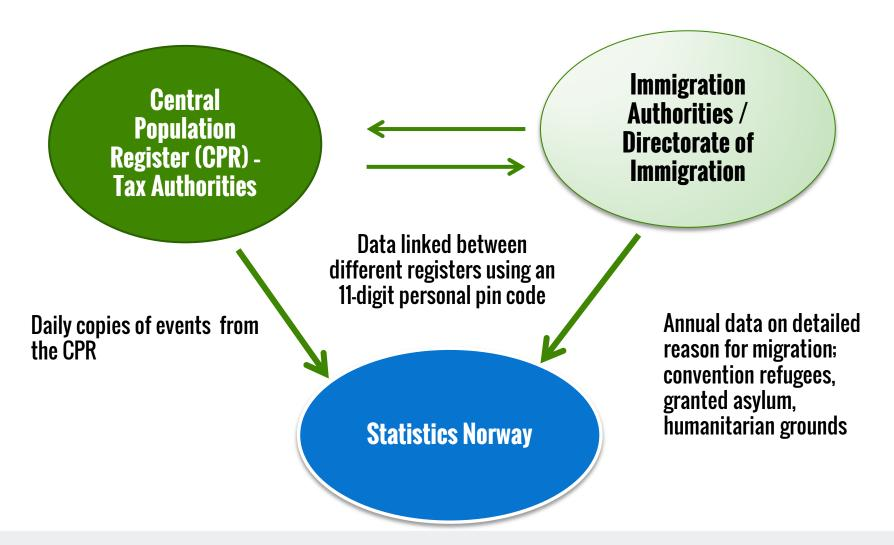
- Statistics on the number of asylum applications
- Reception of UN convention refugees
- Asylum decisions

Statistics Norway (SN)

- Statistics on reasons for immigration to Norway
- Statistics on persons with refugee background
- Living conditions of persons with a refugee background

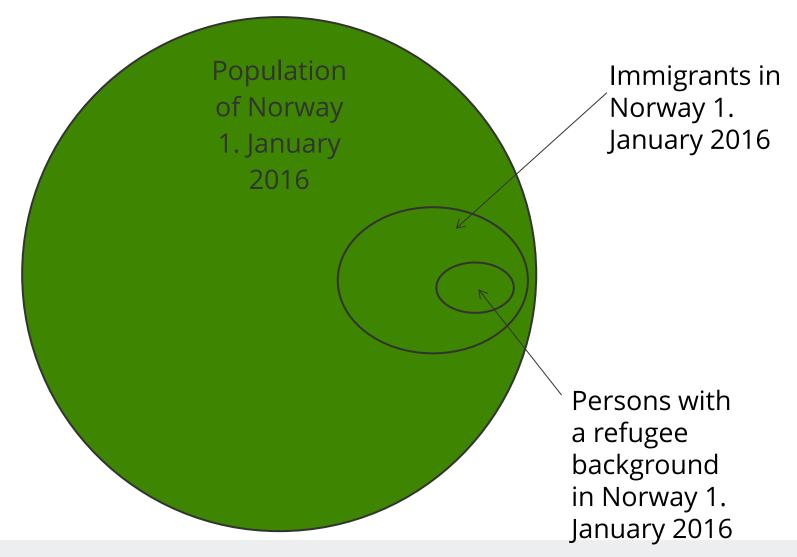


Population and Refugee Statistics in Norway





The statistical ideal. Consistency in numbers





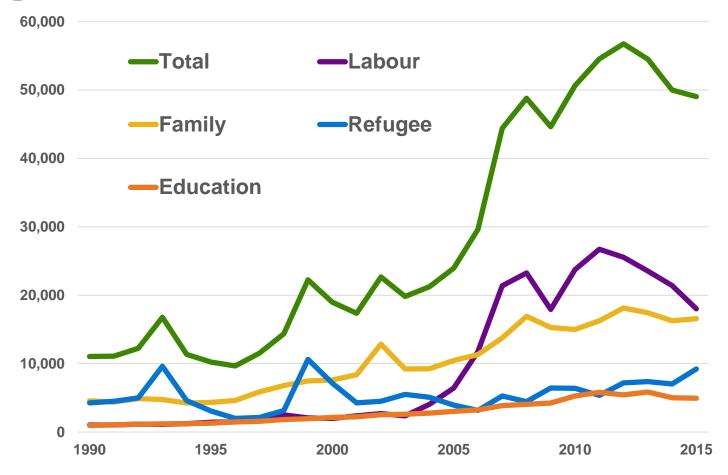
Use of data on individuals in Statistics

Norway



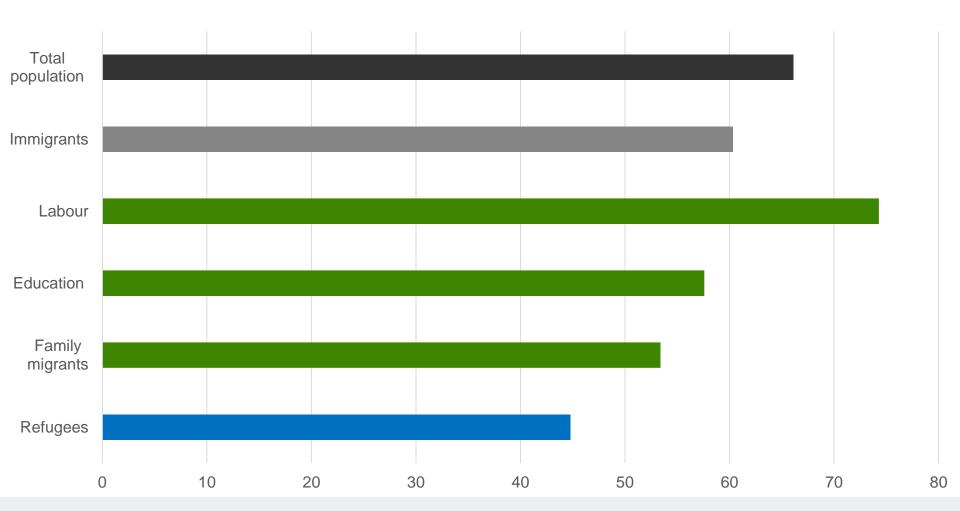


Immigration to Norway. By reason for migration. 1990-2015 (Non-Nordic immigrants)



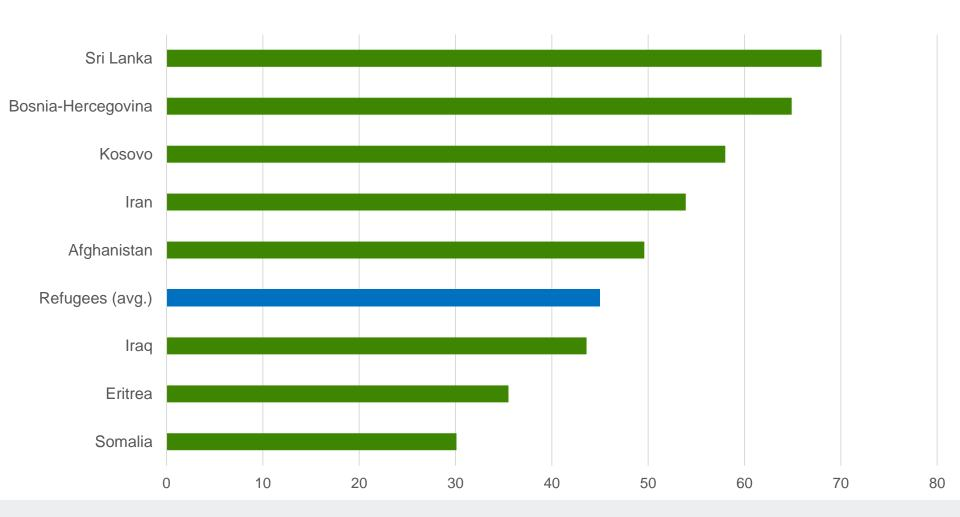


Employment rate by reason for migration. 15-74 y. 4th quarter 2015.





Employment rate by country background - selected countries. 15-74 y. 4th quarter. 2015





To conclude

- Use of population register data linked to data from migration authorities gives huge possibilities
- Consistency in numbers from flows to establishing stocks
- Possibility to link data to other administrative registers to say something about living conditions
- Further improve the statistics benefit from international recommendations

