Survey on Time Use and Leisure Activities in Japan

Hideaki Sudo Statistics Bureau, Ministry of Internal Affairs and Communications, JAPAN



Contents

- Outline of the survey
- Questionnaire
- Designated day for time use
- Field operation
- Quality management
- Challenges in the field work
- Introduction of a new collection method

Outline of the survey

Cycle:

The survey has been conducted every five years since 1976.

Date:

The 2016 survey was conducted on facts as of October 20th. (As for time use survey, two straight days within the nine-day period from October 15th to 23rd were specified for each survey district.)

Subjects:

About 88,000 households in the enumeration districts are selected and some 200,000 members aged 10 or over are surveyed.

Type:

Independent

Outline of the survey

Items surveyed:

Questionnaire A – Time spent on 20 activities in a day

(Respondents select one from 20 kinds of activities each 15 minute.)

Questionnaire B – Time spent on each activity in a day (Respondents write activities freely each 15 minute.)

Mode of data collection:

Leave-behind; 2 diary days

Budget:

About \$5,600,000(\600,000,000) for the 2016 survey

Questionnaire

Two ways of time-use data collection are adopted.

One is called "pre-coded way" using "Questionnaire A" which has large sample size about 190,000 people


The other is "after-coded way" using "Questionnaire B" which has small sample size about 10,000 people.

The way of using Questionnaire B has been adopted for international comparison since 2001.

Questionnaire A

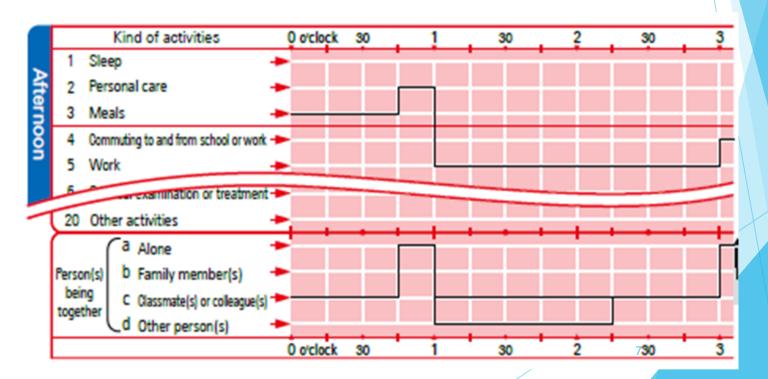
[Items on time use]

- Kind of activities
 - 1) Sleep, 2) Personal care, 3) Meals,
 - 4) Commuting to and from school or work,
 - 5) Work, 6) Schoolwork, 7) Housework,
 - 8) Caring and nursing, 9) Child care,
 - 10) Shopping, 11) Moving(excluding commuting),
 - 12) Watching TV, listening to the radio, reading newspapers or magazines,
 - 13) Rest and relaxation,
 - 14) Learning, self-education and training
 - 15) Hobbies and amusements, 16) Sports,
 - 17) Volunteer and social activities,
 - 18) Social life,
 - 19) Medical examination and treatments,
 - 20) Others
- Person(s) being together
 - a. Alone, b. Family member(s),
 - c. Classmate(s) or colleague(s)
 - d. Other person(s)



Questionnaire A

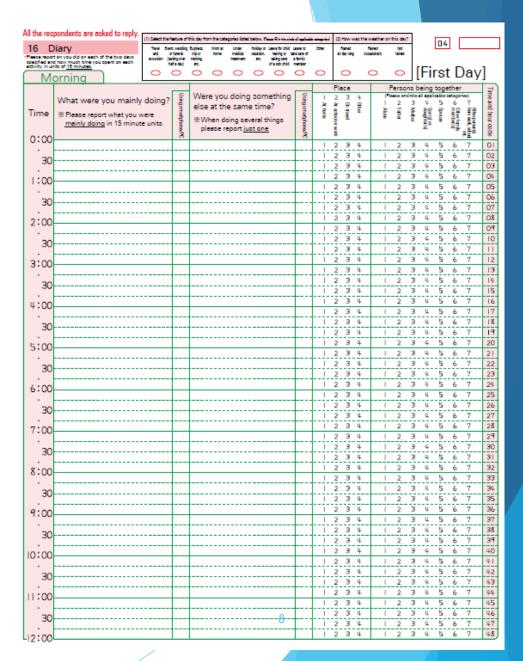
As for Questionnaire A, respondents report their time use of the day by each 15 minutes slot to select one activity from 20 pre-coded main activities classified by Statistics Bureau.



Questionnaire B

[Items on time use]

- Major activities
- Simultaneous activities
- Use of the Internet
- Place1 Home, 2 School/Work,3 While on the move, 4 Others
- Person(s) being together
 1 Alone, 2 Father, 3 Mother,
 4 Son(s) or daughter(s), 5 Spouse,
 6 Other family members,
 7 Other person(s) from work,
 school, etc.



Questionnaire B

As for Questionnaire B, the after-coded way of using the ordinary time-use diary has been adopted with reference to the HETUS guidelines and other TUS.

Afternoon			Example of how to complete question 16 (Diary) Please refer to when answering the questions on the following page.															
Time	What were y Please repor mainly doing	vere .	Using smartphone/PC	Were you doing something else at the same time? **When doing several things please report just one	Using smartphone/PC	- At home	Pla 2 At school or work	e o On travel	⇒ Other		ersor 2 Father					Other person(s)	Time and hour code	
0.00	Preparing lur	neh			Listening to the radio		Φ	2	3	4		Q	3	Ψ	\$	6	7	49
30	<u> </u>				↓			2	3	4				4	. \$.	6	7	50
	Having lunch				Watching television	L		2	3	4		0	3	_ 4	<u> </u>	6	7	51
1:00	Cleaning up	after lunch					0	2	3	4	- 1	2	3	4	6	6	7	52
1.00	Playing with son					L	!_	2	3	Φ	- 1	2	3	4	5	6	7	53
30	\downarrow				Chatting with neighbours		l	2	3	Φ	I	2	3	Φ	5	6	Ø	54
	Reading magazines				Listening to music	0	0	2	3	4	0	2	3	4	5	6	7	55
	Searching restaurants			0			Φ	2	3	4	Φ	2	3	4	5	6	7	56
2.00	Going to the	supermark	et				l_l	2	3	4	I	9 2	3	4	5	6	7	57

Coverage of the survey

 The Statistics Bureau samples Survey Districts for STULA in each Prefecture, out of the Enumeration Districts of the Population Census.

Questionnaire A: about 7,000 districts

Questionnaire B: about 400 districts

- 12 households out of each Survey District are randomly sampled.
- The survey covers those living with the chosen households, who are 10 years or older (some 200,000 in number).

Designated day for time use

Group	The day of the week	Date					
1	SAT SUN	Oct 15 ,16					
2	SAT SUN	Oct 15 ,16					
3	SUN MON	Oct 16 ,17					
4	TUE WED	Oct 18 ,19					
5	THU FRI	Oct 20 ,21					
6	FRI SAT	Oct 21 ,22					
7	SAT SUN	Oct 22 ,23					
8	SAT SUN	Oct 22 ,23					

Survey channel

```
Statistics Bureau

↓
Prefectural Governors

↓
Enumerators
(Part-time officials appointed by a Prefectural Governor)

↓
Sample households
```

Field operation

[Preparatory survey]

- Every enumerator walks around within the Survey Districts specified by the prefectural government for him/her, and prepares lists of households within each of the districts.
- The prefectural government's officials sample 12 households of the lists of households prepared. Then, they instruct the enumerators to carry on the Survey.

Field operation

[Distributing and collecting the Questionnaires]

Each enumerator visits the households of his/her Survey
 District to distribute and collect the Questionnaires.

 Every respondent is allowed to reply over the Internet, using an electronic questionnaire.

Field operation

[Inspecting the Questionnaires]

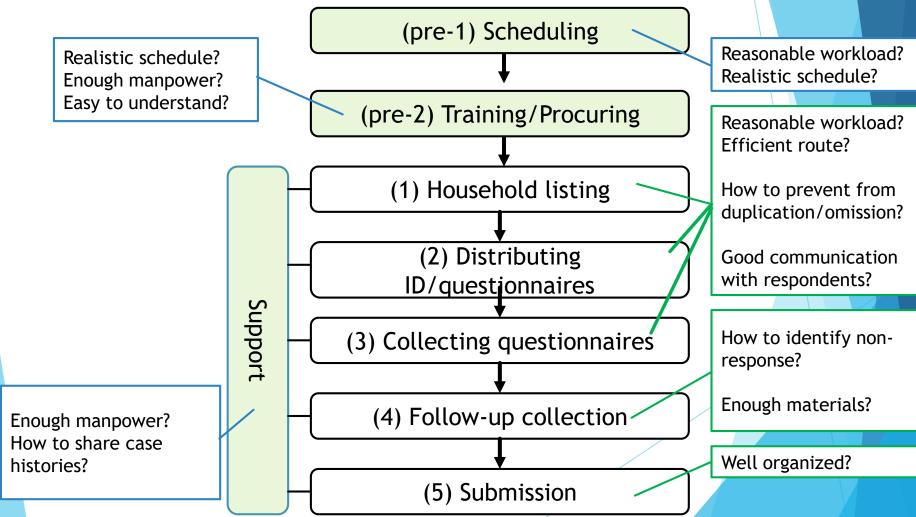
- Every enumerator checks up every Questionnaire for any items left unanswered, when collecting it from each household.
- The Questionnaires collected, after the enumerators' checkups, are further inspected by prefectural governments and then submitted to the Statistics Bureau.
- The electronic questionnaire has in it a simple datachecking program to prevent items from being left unanswered.

Tabulation

- Most of the data written in the Questionnaires are digitized by OCR to be processed by computers, which also inspect and correct the digitized data.
- Each of the activities surveyed at the Items on time use in Questionnaire B is entered by operators and coded by the automatic coding system according to the coding rule of the activity coding list.

Quality management

Pointing out attention from quality control point



Quality management

Quality assurance

- Achievement check for plan/schedule
- Map updating check
- Report by the staffs engaged in the fieldwork on their data collection activity
- Interview with households
- Data analysis
- Comparison with admin data

Challenges in the field work

1 Worsening of the survey environment

Difficulties for enumerators to meet respondents

- increasing apartment houses which have automatic security lock at main entrance
 - ⇒They prevent enumerators from talking to respondents face to face.
- increasing households in which all members are absent from home,
 such as young one-person households or double-income households
 ⇒It becomes more difficult in conducting the field work in the daytime on weekdays.

Challenges in the field work

2 Survey nonresponse

Increasing people who consider a statistical survey as a revelation of their privacy

 Time use survey is very difficult for such people to accept, because they think of a question about their activities in detail as a revelation of their privacy.

Introduction of a new collection method

- Internet Survey -

- It enables us to conduct the survey in consideration of the privacy of respondents.
- It is convenient for respondents to be able to report the questionnaires at any time without meeting enumerators.
- As using Electronic Questionnaire with macro programs, blanks or errors in writing can be checked in filling in the questionnaire.

Thank you for your attention!