



Country presentation on

Experience of census in collecting data on emigrants and returned migrants: questionnaire design; quality assessment; data dissemination; plan for the next round

Muhammad Mizanoor Rahman Howlader

Deputy Director, Bangladesh Bureau of Statistics Statistics and Informatics Division Ministry of Planning, Bangladesh





Presentation Plan



- About Bangladesh Bureau of Statistics (BBS)
- Census Background
- Census questionnaire and tabulation
- Dissemination and quality assessment
- Looking forward for next 2021 census.





An Introduction of BBS



- Bangladesh Bureau of Statistics (BBS) is the centralized official statistical organization of Bangladesh.
- In August 1974, the Bangladesh Bureau of Statistics (BBS) was created by the government by merging four relatively larger statistical agencies of the former provincial and central governments, namely, the Bureau of Statistics, the Bureau of Agriculture Statistics, the Agriculture Census Commission and the Population Census Commission.
- About a year later in July 1975, the Statistics Division was created under the Ministry of Planning.
- BBS is now under the Statistics and Informatics Division (SID) headed by a secretary



Vision and Mission of BBS



Vision:

❖ To become a world-class provider of authentic, relevant and timely data in a holistic and user-friendly manner.

Mission:

- To establish an integrated, professional, efficient and effective NSS, under the guidance and leadership of the BBS
- ❖ To produce and publish official statistics that meet the current and growing needs of national and international users in a transparent and timely fashion using international standards and the best statistical practices.





Statistical Act 2013



According to the Statistical Act 2013, BBS is the sole organization for providing Government Statistics in Bangladesh.

Two major issues are as follows:

- All Ministry, Division and the attached Departments, Directorates or organizations must consider BBS Statistics as government statistics.
- For statistical requirement, BBS has been given authority to collect data from any individual, agency, organization or authority.









- BBS Conducts three census:
 - Population and Housing Census
 - Agriculture Census
 - -Economic Census





Core surveys of BBS



- BBS Conducts following core surveys:
 - Sample Vital Registration System
 - Household Income & Expenditure Survey
 - Labor force Survey
 - Consumer Price Index
 - Demography and Health survey
 - Multiple Indicator Cluster Survey (MICS)
 - Literacy assessment survey and many more.







BBS in new dimensions

- The management approach of BBS has been changed mainly in the following areas:
 - BBS now welcomes feedback from the stakeholders and data users
 - Use of cutting edge technology
 - Timeliness of statistics
 - Improved efficiency in every level of statistical activities
 - Improved effectiveness
 - International data comparability
 - Effective dissemination









• The census history on the territory of today's Bangladesh goes back to 1872, the year in which the first census of British India took place. The first housing census in Bangladesh was conducted in 1973 followed by the first population census in 1974.





Objectives of the Population and Housing Census 2011



- To determine the population and the number of households of the country;
- To obtain data on demographic characteristics by gender;
- To obtain data on disability;
- To collect information on housing, household structure and other selected facilities;
- To generate data on gender specific occupation and participation in economic activities;
- To gather basic information on ethnic population and
- To prepare socio-economic database for policy makers, planners, researchers etc.





Census Result Phases



Census result comes out in 3 phases and they are:

- 1. Preliminary Result: The preliminary result is produced based on tally sheet attached with every questionnaire book, summarized manually by the enumerators.
- 2. Actual Enumerated: This is the figure comes out after capturing every individual questionnaire sheet. Generally this figure is a bit higher then the preliminary figure.
- **3. Adjusted**: This is the final result of the census. After every census, a Post Enumeration Check (PEC) survey is being conducted to identify the under counting or over counting. The result of the PEC survey then added with the actual Enumerated figure.





Census Result Phases



For example the Bangladesh Population and Housing Census 2011 result is as follows:

- 1. Preliminary Result: 14,23,19,000
- 2. Actual Enumerated: 14,40,43,697
- 3. Adjusted: 14,97,72,364 (3.97%)





Major Activities Undertaken



- Pre-census Activities
- Census Publicity Activities
- Partial Capacity Development
- Main Census Activities
- Post Census Activities
- ❖ PEC [It was conducted independently under the control and supervision of Bangladesh Institute of Development Studies (BIDS) during 10-14 April, 2011]
- Sample Census (It was conducted during 15-25 October 2011)
- Capturing and Processing all Questionnaires and Preparing Some Reports



Enumeration Method:



- House to house interview
- Floating Population enumerated during census night.
- Modified De-Facto method of enumeration adopted for collection of data for the main census and the PEC.
- De-Jure method of enumeration followed in the sample census(only for general Household).
- People on duty and on board counted at their usual residences.





Questionnaire design and Tabulation plan





www.shutterstock.com · 231366088





Census Data Collection



By the next 5 slides of this presentation we will go through the Main Census and Sample Census Questionnaire. This will enable you to understand about the set of data which has been collected during the Population and Housing Census 2011. It has to be noted here that one of our limitation is that we will not be able to provide any data beyond these data fields.



CARL CONTROL						_										11111			-									111111			711			_	_
fa. Household Addn	1887		14.	High	nold N	4. 2	Pinett	197	A.T	Type of		8. No		-	B. Type	of ho	UIA.		Tenancy of the bouse	of	8. Sour drinking	water:		it. Tob	t facili	ties		10. Ele conne		111	i, le it a ethoic	popula	ebold of tion?	9	Form
			2	ti. Hosa Populi	seticid atlan		0 v			Demens redbut		(For A house struct write 9 Acuse and 0 for fouse)	ehold turn for rest shoot or other		Pucka Sami-			gei	Own		O 14	p Des-well				weber s	11.000	0 0	Yes. No	T	yes,	de [O No		0
Ib. Contrastion pages	pg.		L	لند						Others					Kurm				Flunth		[] or	Ner .	□ Na Sa	in- entary			None	2.21	unad	00 101	nunity	500			
12. Name of the household members present in the census right	13. Member(a) Setial No.	14. Age (Completed years)			15. lonsh of Ho				6. est	3		17. I Statu			1	18. Ieligio	m		18. Type of disability (H)peach (H)peach (H)peach (H)peach	Stu	00. dent runity)	21. Highest class passed	Fie	id of I	2	tion	Can	ge 7 ye 3. write tter?		2/				25. ployed mploys	
(Start from head of household)			1	William	OMC	Office Park	Non-Roba	Mele	Person	Unmarried	Daniel Co.	Vibramed	District	140.44	(Bed)	Chattee	Batchet	8	Semental delitation Semental described	Yes	Ma	(Mothe calco passed (Moto	General	Vectorial Technical	nego.	Applicates	Yes	No	Beployed	Section of For pub.	Weet Weet	Do red week	Applications	Administra	Specifical
	1							П				П				П	П	П								П		П							1
	2		0	0	0	0		0	0		0	п			0	0	u	0						0	0		0	п							t
	3			0		0		D	0	0		О			0		0	О									0	П					0		1
	4			П						П			0		П		П		[-]									П							I
	5			0	0	0	0	П		П		П			П		П	П										П			O				1
	6			D	0	0		0	o	П	D	п	0		0	0	П	0					0	0	0		0	п			0		0		ī
	7.			0	0	0		D	0	П		О			0		0	П										П					0		ī
	R											П					П																		I
	9			0	0					П		П			П		П	П										П				П			1
	(1.58)	7																	100																

Bangladesh Bureau of Statistics (CONFIDENTIAL) Bangladesh Bureau of Statistics Sample Census 2011 Module 1: Identification and Household Summary Module 2: Housing related 7. Construction material of floor? 1a. Household Address: 5. Construction 6. Construction 9. Is it a slum 8. Dwelling 3. Household members Male Female 4. Type of dwelling? Total material of walls? material of roof? dwelling? Straw/Bamboo/ Polythene/Plastic/ Straw/Bamboo/ ☐ Separate Mud a. Members usually living Total Number Polythene/Plastic/ In the HH number of rooms Canvas Canvas ☐ Wood/Bamboo of rooms used for Members usually living sleeping Apartment In (CI sheet) In the HH but currently Brick/Cement I Tin (Cl Sheet) Tally Joint/Barrack house 1b. Continuation c. Former members of the Mosaic/Tiles pages HH now living abroad ☐ Wood Brick- Cement 2a. Sample Census Others d. Visitors Household Number ☐ Brick-Cement Others Yes No e. Members of the HH that 2b. Census Household returned from abroad in ☐ Others Number the 5 past years Module 3: Household Related 12. Drinking water 17. How many male and female members 11. 13. Type of toilet of the household read newspaper, listen Disposal of Source of light Cooking fuel Does your Tenancy hh belong of solid waste to radio, watch television or use internet? Does the Distance to Main source of drinking water house source of water household ethnic drink boiled Sanitary withou water seal Listen to Watch Use ā 1=Owned Non-sanitary/ Kutcha Unmanaged dump site community? bottled/ energy newspaper radio televison internet 2=Rented Within 200 meters filtered More than 200 meters Bury/inside Managed 3=Rent Gas/LPG Bedficity water? Female Female Male Burn Male No No Yes Yes П П П Does any member of the HH own a house/land? 20. Does this household own the following? (Ask question for each item. If the answer is yes put cross on 'yes' box else put cross on 'no' box) 19b. Boat Bull/ Buffalo Push Cart/ Rickshaw 18b. 19a. Rickshaw Motor Carl Dish Bicycle Motorcycle Scooter Telephone Television/ Computer Freezer If yes, Land? Bus/ CNG/Auto Radio/ Deep House? If yes, Antenna how many Cart Van Truck rickshaw Freezer how many Transistor own own land? house? if no, skip If no, skip to + Q.19a to → Q.20 emale Male Male Yes No No Yes No No Yes No Yes No Yes No No No: Yes No Yes No Yes Yes Yes Yes

 П

21. Line	22. Name of	23. Age	24. Relationship	25. Sex	26. Line	27. ls	28, Is	29. Religion	30. Mother	31. Second	32. Loc	ation of bi	th place	33. Cum	rent Zila	34. Location	on of living	years ago	3 years or mer	more aged nber	7 years or	more age	d member
Number	Household member Write names of all members usually living in the HH. Write the nickname in English in block letters. Write the names in the order: head, spouse, youngest child, older child, other relative and other nor-relative.	Write the number completed years, early if less than one year	with Head of Household	1-Male 2-Fernale	number of mother Write '00' if biological mother is not a member of the household if mother is a member of HH, 4 Go to Q.28	mother alive 1-Yes 2-No 3-Don't know	father alive 1-Yes 2-No 3-Don't know	1-blam 2-Findusm 3-Buddhism 4-Chirstenity 5-Others	tongue 1-Bengali 2-Others	1-Bengaii 2-English 3-Others 4-None	a. Birth place 1. Same Zia → Q.33a 2. Offerent Zia 3. Offerent Country	b. Different Zilal Country Code (Write using code //at)	C. Type of locality of birth 1.Fluni area 2.Metopolitan area 3.Other urban area	a. Duration of living in this Zila (Completed years)	b. Main reason for coming to this Zila I-Manage 2-Education 3-Emilyoment leabnites 4-In search of work 6-Family quantil 7-Induced described by spouse 6-Other	a, Previous residence, 5 years ago 1.Same Zia + 0.35 2.Offerent Zia 3.Offerent Country	b. Different Zilal Country Code (Write using code list)	C. Type of locality of former residence 1-Funal area 2-Metopolitan area 3-Other urban area		36. Type of school 1-Government 2-Non-government/MPO 3-Religious/ 4-Non-formal 5-Others	37. Literacy 1-Cannot read and write 4 Q.40 2-Can read only + Q.40 3-Can read and write	38. Highest class passed (Education code)	education
1																							
2																							
3																							
4																							
5																							
6													f										
7																							
8																							
9																							
0																							

Module 5	: Eco	nomic	Activ	ities (For m	embers of a	age 10 years and above)								Module 6	: Nuptiality	(For memb	ers of age	10 years ar	id above)
Line	W	40. as he/s	he	41. How	42. What is	43. Description of econ	omic activity	44. Activity	45. Main Occup	ation	Was h	ne/she	47. How	48. Is he/she	49. Marital	50. Age at first	51. Number		nales who more than or	
Number	gain for hour	aged in find act work Has a job but did not work Lat leave or sick ↓ 0.43	any sivity st 1 g the	many hours did he/she work during the last 7 days? Write number of hours, then → Q.43	the main reason for not working during the last 7 days? Write code, then → 0.46 1-Student 2-Housewife and chair care 3-Old and chair care 4-Physical or henial	a. In which field of activity did he/she work?	b. Activity code (Supervisor will write 2 digit code using BSIC)	status 1-Employer 2-Employee 3-Self-Employed-Agraculture 4-Self-Employed-Non-Agriculture 5-Family Helper 6-Others	a. What type of work did he/she do? (designation or description)	b. Occupation code (Supervisor will write 2 digit code using BSOC)	engager activity gain o consur for at I hour d last 7 (Fruits, ve poultry stock r estching collec wood cottage fresh dyir crops	mption least 1 ring the days? getables, and live earing, of fish, tion of water, ing and	many hours did he/she work for HI gain or own con- sumption during the last 7 days?	looking for a job or any income generating activity?	status 1-Never married	first marriage (Completed years)	of times married If once, (female) -9 Q.55 (male) -3 next member	52. How many wives now live in the house- hold?	53. How many wives now live in other house- holds?	54. Is the first wife alive?
	Yes	æ ajob bu	No + Q.42		problem 5-Sick/ Accident 6-No work found						Yes	No → Q.48		Yes No	AC					Yes No
1	· -	Π	z		7-7						·	z		D D						
2					3-3	:	88			-		1000								
									-	-										
3										Ш		П	Ш							
4												П								
5												П								
6												П								
7												П								
8												П								
9												П								
0										11		П		0 0		88				п п

Module 7	: Fertility	(For cu	rrently	marrie	d/divore	ced/sep	arated/	widowed v	women of	f age 10	years and	above)	Module	8: Men	nbers r	eturned fi	om abroa	ad			Module	9: Int	ernati	onal M	Migratio	n				
1 tive	55.		6.		7.		8.	For won	nen curre	ently of	age 10 to	49 years	7.23			rs who return	ed from abro	oad in t	the past	-	Paris I	For	person	5 year sehold	s and at	ove who	were 6 or	the mer	mbers of	this
Line Number	Total number of live	live I	ber of births usually	live	ber of births usually	chil	dren alive	59.	60. Sex	61.	62.	63.	Line Number	64. he/s	Countr he retur	y where ned from	65. Date w returned fr	when he from at	e/she proad	66, Main reason	Serial No.	. 67.	_	68. Sex	69.	70.		71	72	73.
	births	live	e in HH	live o	utside HH	who di	later ied	Gave a live birth during last 12 months? 1-Yes 2-No → next	Sex of the live birth	Is the child still alive? 1-Yes 2-No	Who assisted in delivery? 1-Doctor 2-Nursel health worker	Where did the delivery take place?		N	ame	Code	Month	Ye	1	for return 1-Compation of lature 2-Pushed outflood 3-Raturaid Infortemally 4-Health tassor 5-On leave 6-Poor resistry 7-Others	3	Name (migrar	nt ne) 1	Sex Mais Female	Age (Year)	(Educa code	tion	(Year)	Reason for leaving 1-Work 2-Study 3-Depar- datey 4-Others	(Country Code)
								member			3-Skilled birth attendant	2-NGO health care centre									1									
			'n		*		-				4-Linskilled birth attendant	3-Private hospital and health						Г			2									
		Son	Daughler	Son	Daughter	Son	Daugher				5-Others	Care centre 4.At home									3									
I												17-3									4									
2													Module	10: De	ath (Du	ring last 1	2 months)		-"											
-		Щ			Щ	Щ	Н		-4			14				Fo	r member	s of a	II ages					For f	emale m	embers the	of age	e 10 to 4 one year	9 who d	led during
3 4													Serial Number	Did men of hous- die d	the shold uring t 12	75. Name decea		76 Se		77. Age at the tim of deat	e h	78. here di	ed?	Was preg at tim	r9. s she gnant the ne of ath?	Did sl die dur aborti or duri 42 da	ing on ing ys	81a Did s die du delive	ne ing d y?	81b. Did she lie within 42 days after delivery?
5		Щ	Ц	Ц	Ц		Ц			Ш				If No -	e next				elle	year)	2.0	2				after abortio	n?			
6					Ш		Ш							Yes	No			Male	Female		Home	Hospital	Other	Yes	No	Yes	No	Yes	No Y	es No
7													1	П				П				П	П							
8									(5-)	2			2	П				П				П	П							
9													3	П				П				П	П							
0												101	4					□				П	П							



neeril.	ন্শ পরিসংখ্যা	7 D.
Liller Control	X	SEP.
BANGLEGES		SOLUTION SOL
43	BUREAU O	FS

1a. Household Address	X	3. Household members	Total	Male	Female
		a. Members usually living in the HH	10		66
		b. Members usually living in the HH but currently absent			
1b. Continuation pages	pg.	c. Former members of the HH now living abroad			
2a. Sample Census Household Number		d. Visitors			
2b. Census Household Number		e. Members of the HH that returned from abroad in the 5 past years			

32. Loca	stion of bir	th place	33. Curr	ent Zila	34. Locatio	on of living 5	years ago
a. Birth place	b. Different Zila/ Country Code (Write	c. Type of locality of birth	a. Duration of living in this Zila	b. Main reason for coming to this	a. Previous residence, 5 years ago	b. Different Zila/ Country Code	c. Type of locality of former residence
1-Same Zila → Q.33a 2-Different Zila 3-Different Country	using code fiet)	1-Rural area 2-Metropolitan area 3-Other urban area	years) If Q.32a = 1 → Q.34a	Zila 1.Marriage 2.Education 3.Egretoment 1.Marriage 4.In search of work 5.Natural columnity 5.Framily quarrie 7.Tortungl deserted by spoose 8.Utter	1-Same Zila → Q.35 2-Different Zila 3-Different Country	using code list)	t-Rural area 2-Metopolitan area 3-Office urban area

For HH membe	es who return	ned from abro	ad in the par	st 5 years
64. Countr he/she retu	y where med from	65. Date wi returned fr	nen he/she om abroad	66. Main reason
Name	Code	Month	Year	for return 1-Completion of fairner 2-Pushed out/filesel 3-Returned interfered interfered transformation to the second for the
	64. Countr he/she retu	64. Country where he/she returned from	64. Country where he/she returned from 65. Date where the formula from 65. Date where from 65. Date wh	AMERICAN TENNISMA TENNISMAN TENNISMAN

Serial	For pers	on 5 year ousehold	s and ab but mig	ove who we rated for 6 o	re the mem or more mo	ibers of	this
No.	67. Name of migrant (Nickname)	68. Sex	69. Age (Year)	70. Degree (Education code)	71. Duration (Year)	72. Reason for leaving 1-Work 3-Study 3-Outen- durky 4-Others	73. Destination (Country Code)
1							
2						Cr 10	
3							
4							



Socio-economic and Demographic Report 2011 MIGRATION TABLES



Table Mig01 – Table Mig07

Table Mig01: Lifetime Internal Migration by

Place of Birth and Zila, 2011

Table Mig02: Internal Migration by Place

of Residence over the Last 5 Years by

Zila, 2011





Socio-economic and Demographic Report 2011 MIGRATION TABLES



Table Mig01 – Table Mig07

- •Table Mig03: Members Returned from Abroad by Country and Sex, 2011
- •Table Mig04: Reasons for Return Members from Abroad by Country, 2011
- •Table Mig05: Educational Qualification of Returnee by Sex and Country from Return Abroad, 2011
- •Table Mig06: Reasons for Immigration by Country of Destination and Sex, 2011
- •Table Mig07: Educational Qualification of Immigrant by Age and Sex, 2011





Table Mig03: Members Returned from Abroad by Country and Sex, 2011

Return Country	ı	Population			Percentage	•
l locality	Total	Male	Female	Total	Male	Female
1	2	3	4	5	6	7
Total	99130	87156	11974	100.0	100.0	100.0
Australia	267	104	163	0.3	0.1	1.4
Bahrain	2517	2271	246	2.5	2.6	2.1
Brunei	69	69	0	0.1	0.1	0.0
Canada	39	39	0	0	0	0.0
China	0	0	0	0.0	0.0	0.0
Germany	0	0	0	0.0	0.0	0.0









Table Mig04: Reasons for Return Members from Abroad by Country, 2011

			Reas	ons for Return	1			
Return Country	Total Number of Returnee	Completion of Tenure	Pushed Out/ Illegal	Returned Intentionally	Health Reason	On Leave	Poor Salary	Others
1	2	3	4	5	6	7	8	9
Total	99130	18.7	16.4	18.5	5.7	28.1	5.0	7.6
Australia	267	0.0	0.0	38.8	0.0	61.2	0.0	0.0
Bahrain	2517	27.4	30.6	1.5	25.6	14.8	0.0	0.0
Brunei	69	0.0	100.0	0.0	0.0	0.0	0.0	0.0
Canada	39	0.0	0.0	0.0	0.0	100.0	0.0	0.0
China	0	0.0	0.0	0.0	0.0	0.0	0.0	0.0







Table Mig05: Educational Qualification of Returnee by Sex and Country from Return Abroad, 2011

			Highes	t Class Passed	I		
Country of Return	Total Number of Returnee	No Schooling	Primary	Junior Secondary	Secondary/Hi gher Secondary	Graduate	Masters and above
1	2	3	4	5	6	7	8
Both Sexes	•			•			•
Total	98481	3.7	25.0	25.9	37.9	4.2	3.3
Saudi Arabia	35953	5.4	26.3	25.0	38.9	3.6	0.7
UAE	25826	3.5	27.4	26.5	37.2	4.1	1.3
Malaysia	6299	3.1	16.5	26.2	50.0	0.0	4.1
Male Total	87117	3.3	25.0	25.4	40.1	4.0	2.1
Saudi Arabia	32055	5.3	27.0	24.4	39.1	3.5	8.0
UAE	23939	1.7	26.5	26.2	40.0	4.2	1.4
Female Total	11364	6.6	25.0	29.2	21.3	5.3	12.7
Saudi Arabia	3898	6.7	20.8	29.9	37.5	5.1	0.0
UAE	1887	26.0	38.3	30.1	2.1	3.7	0.0







Table Mig06: Reasons for outmigration (Emigration) by Country of Destination and Sex, 2011

Reasons for Immigration						
Total	Work	Study	Dependency	Others		
2	3	4	5	6		
4713870	92.0	2.4	3.8	1.8		
1374757	95.7	0.3	3.7	0.4		
1231895	95.5	0.5	3.3	8.0		
481180	94.3	1.4	3.3	0.9		
4529872	93.4	2.1	3.6	0.9		
1350489	95.8	0.3	3.7	0.3		
1192587	95.9	0.5	3.3	0.3		
183999	57.6	9.5	10.0	22.9		
24268	89.2	0.2	1.6	9.1		
39308	82.0	0.0	2.7	15.2		
5871	70.3	23.3	4.7	1.7		
	2 4713870 1374757 1231895 481180 4529872 1350489 1192587 183999 24268 39308	Total Work 2 3 4713870 92.0 1374757 95.7 1231895 95.5 481180 94.3 4529872 93.4 1350489 95.8 1192587 95.9 183999 57.6 24268 89.2 39308 82.0	Total Work Study 2 3 4 4713870 92.0 2.4 1374757 95.7 0.3 1231895 95.5 0.5 481180 94.3 1.4 4529872 93.4 2.1 1350489 95.8 0.3 1192587 95.9 0.5 183999 57.6 9.5 24268 89.2 0.2 39308 82.0 0.0	Total Work Study Dependency 2 3 4 5 4713870 92.0 2.4 3.8 1374757 95.7 0.3 3.7 1231895 95.5 0.5 3.3 481180 94.3 1.4 3.3 4529872 93.4 2.1 3.6 1350489 95.8 0.3 3.7 1192587 95.9 0.5 3.3 183999 57.6 9.5 10.0 24268 89.2 0.2 1.6 39308 82.0 0.0 2.7		









Age	Highest Class Passed							
	Total Number of Immigrants	No Schooling	Primary	Junior Secondary	Secondary/High er Secondary	Graduate	Masters and Higher	
1	2	3	4	5	6	7	8	
Bangladesh								
Total	4720756	8.3	26.5	21.6	38.4	4.0	1.3	
5-9	33682	7.5	92.5	0.0	0.0	0.0	0.0	
10-14	30938	3.3	36.1	54.4	6.2	0.0	0.0	
Male								
Total	4536367	8.0	26.5	21.8	38.8	3.7	1.2	
5-9	30504	7.6	92.4	0.0	0.0	0.0	0.0	
Female								
Total	184389	15.5	25.2	14.9	30.0	10.1	4.3	
5-9	3178	6.5	93.5	0.0	0.0	0.0	0.0	
10-14	4514	0.0	37.7	62.3	0.0	0.0	0.0	
Barisal Division	ı							
Total	176272	0.9	25.9	19.2	47.7	5.5	0.8	
5-9	1909	0.0	100.0	0.0	0.0	0.0	0.0	







Marital status



But we have the databases.

Its possible to prepare more. Because we have line number.







Permanently leaving Immigrant







Quality assessment



Post enumeration check

Table 1: Census Coverage Estimates by Rural-Urban Category, 2011

Area/ Stratum		Net-Error rate of PEC		
	Coverage Rate	Omission Rate	Net Error Rate*	2001
Bangladesh	95.851	4.158	3.971	4.98
Rural	96.019	3.980	3.799	4.54
Municipality /Urban	94.564	5.436	5.256	5.81
Other Urban (THQ)	95.577	4.423	4.073	3.73
City Corporation	95.943	4.057	3.857	7.67

Note: * For Calculating Net Error rate for Bangladesh as a whole the following weights have been used: 78.3 Percent weight to rural area and 21.7 percent weight to urban category with 7.98 percent weight given to city corporation, 10.94 percent to Municipality and 2.79 percent to other urban (T-HQ) Category.





Dissemination





- Web site
- CD/DVD
- Micro-data on request
- Matadata
- Lunching Ceremony upto district level
- Reports
- Monographs







Publication of Reports:

• Preliminary report - 1

National Series (Analytical Report) - volume 1

National Series (Union Statistics) - volume 2

Urban Area Report - volume 3

Socio-economic and Demographic Report - volume 4

Administrative Report - volume 5

• District Reports - 64 Districts

Community Reports - 64 Districts

• Monograph -15










POPULATION & HOUSING CENSUS 2011

SOCIO-ECONOMIC AND DEMOGRAPHIC REPORT NATIONAL REPORT: VOLUME - 4




Bangladesh Bureau of Statistics Statistics and Informatics Division Ministry of Planning





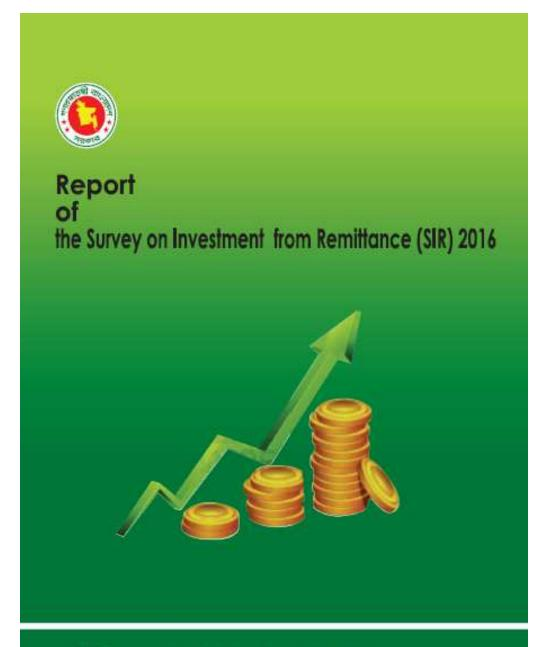










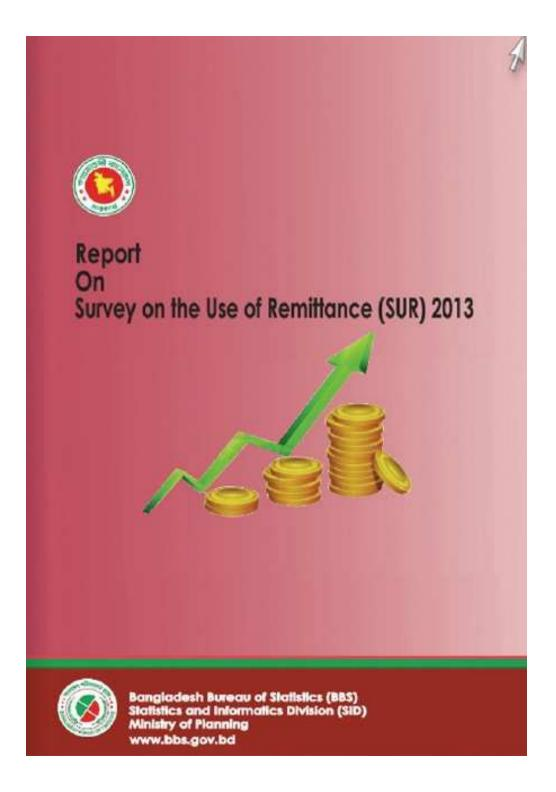




Bangladesh Bureau of Statistics (BBS)
Statistics and Informatics Division (SID)
Ministry of Planning
www.bbs.gov.bd













Thank You