

HOME

**ATLAS** 

COUNTRIES

**ABOUT US** 

**BLOG** 

METHODOLOGY



## **UNDERSTANDING HOW** INEQUALITIES AFFECT CHILDREN ACROSS THE WORLD

Explore the situation of children. Learn how different groups fare globally.



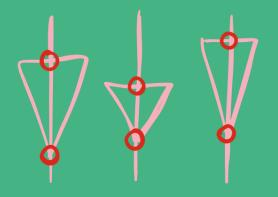
Scroll to start exploring



Discover how children describe their experiences.

Content marked with this icon is generated with Artificial Intelligence.

AI This is an experimental feature and mistakes are possible. Please interpret and use with caution



## MAP INEQUALITIES

Explore the different ways inequality affects children's lives.

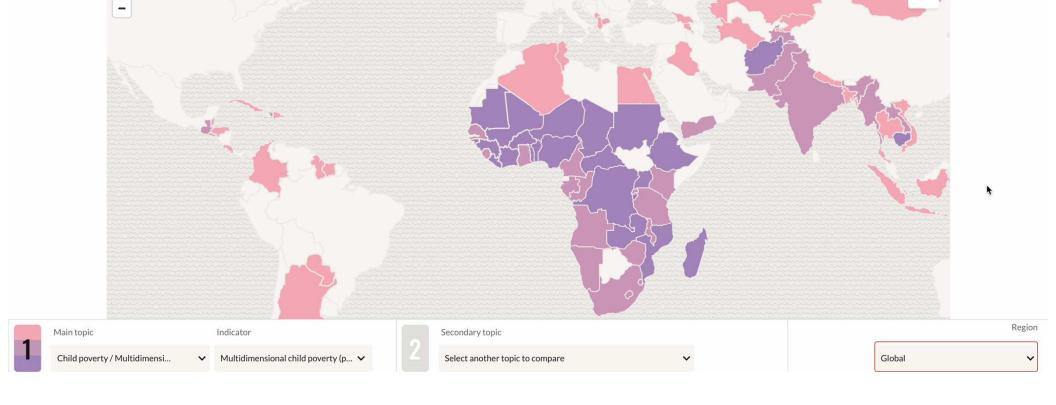



46.9% of children globally are living in poverty in 2023.

\_

At Eastern & Southern Africa has the highest multidimensional child poverty, with 66% of children living in poverty in 2023.

Eastern & Southern Africa, the region with the highest multidimensional child poverty, has almost twice the percentage of children living in poverty than East Asia and Pacific (with the lowest multidimensional child poverty), with 28% of children living in poverty in 2023.





## **OVERLAP DATA**

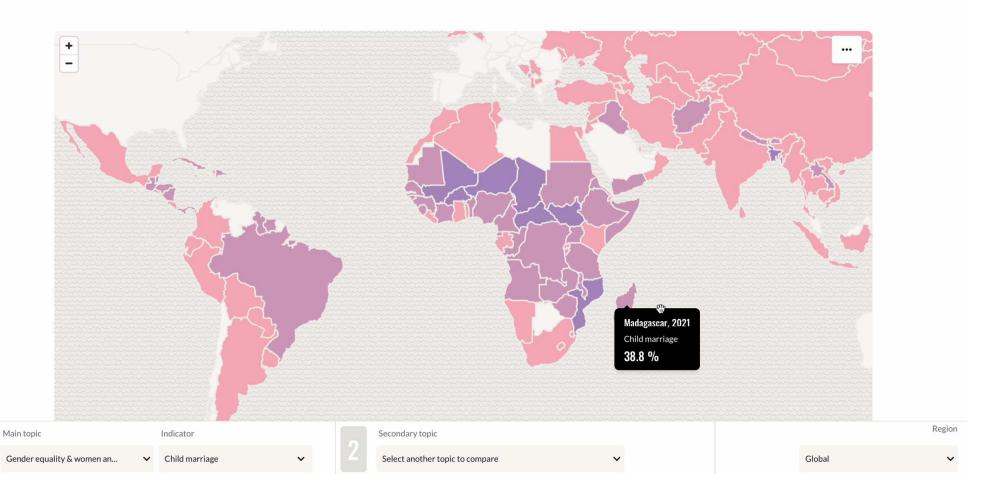
Understand how different topics are related to each other.

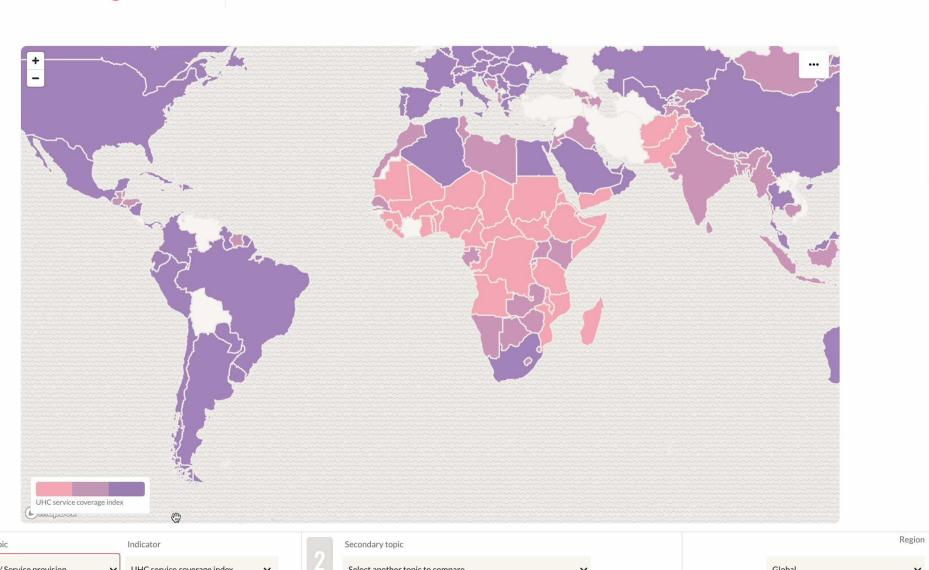


2022.

18.7% of the world's population marry as children in A West & Central Africa has the highest child marriage rate, at 33%, followed by Eastern & Southern Africa with 32%.

> West & Central Africa has more than three times the rate of child marriage as East Europe & Central Asia, which has the lowest rate at 9%.









## HEAR FROM CHILDREN

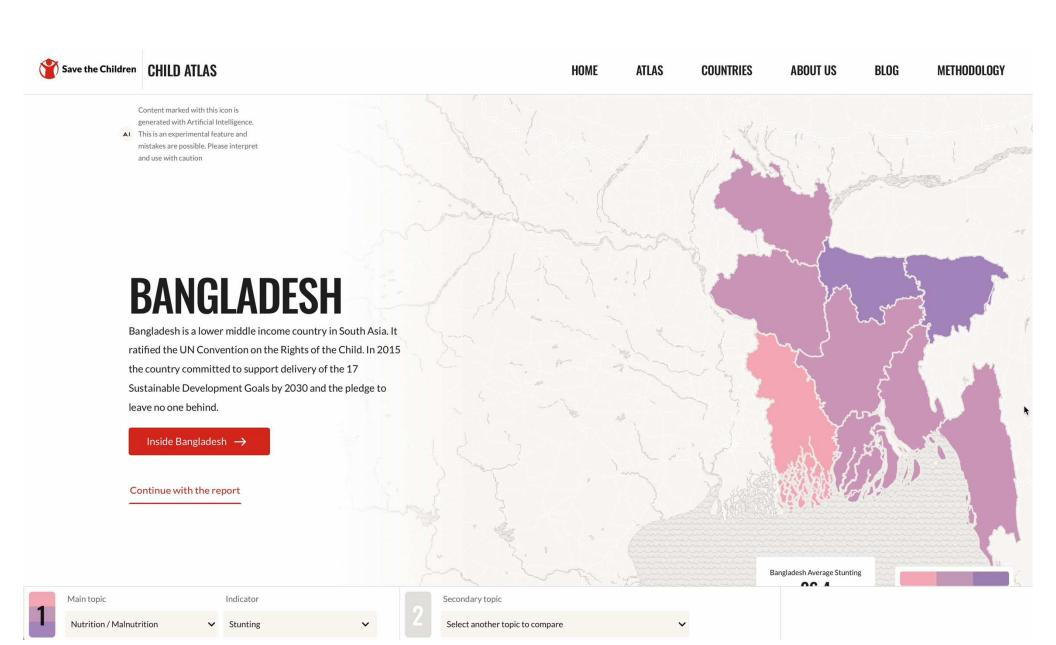
Discover how children describe challenges they face.

CHILDREN SAY

A child is not a number. Hear directly from children about the challenges they face.







METHODOLOGY

