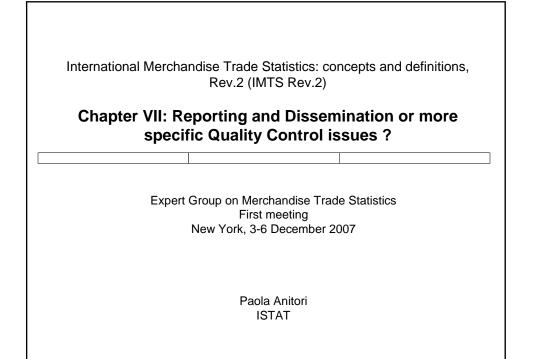


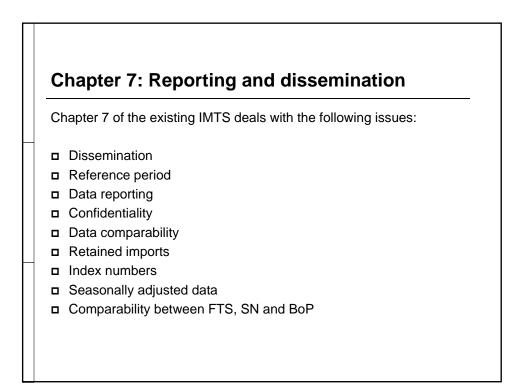
UNITED NATIONS DEPARTMENT OF ECONOMIC AND SOCIAL AFFAIRS STATISTICS DIVISION

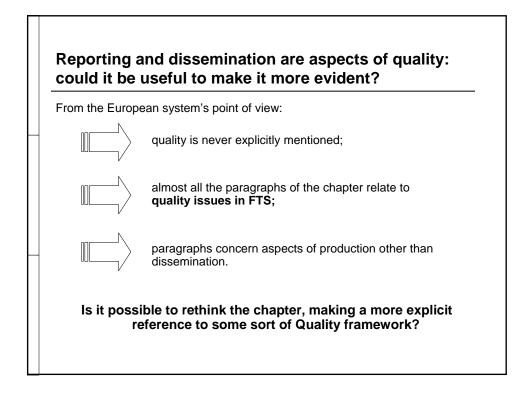
Expert Group on International Merchandise Trade Statistics First meeting New York, 3-6 December 2007


> Country Presentation Italy

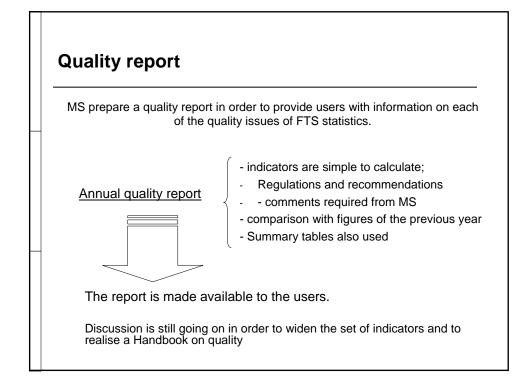
Item 14: Data quality












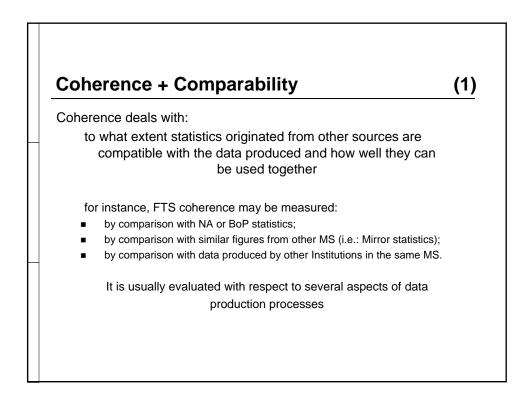


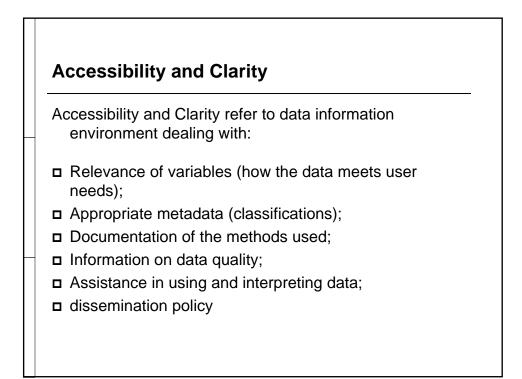
	Table 1 : Ir	ntrastat thres	hods (in EUR) a	pplied in 2006				
			Exemptio	n thresholds	Simplifica	tion thresholds	Statistical value thresholds	
	Memb	per State	Arrivals Dispatches		Arrivals	Dispatches	Arrivals	Dispatches
	п	ALY	150,000	200,000			10,000,000	10,000,000
ible 5 ·	Adjustments	for trade below	the threshold in e	xtra-EU trade 2005-2	2006			for both flows.
ible 5 : .	Adjustments	r	v the threshold in e ted data (a)	xtra-EU trade, 2005-2	2006	Adjustmen		
	Adjustments TALY	Collec		extra-EU trade, 2005-2 Below the exemptio		Adjustmen Late response		
	-	Collec	ted data (a)				ts	Level of details
r	-	Collec	ted data (a) ard category	Below the exemptio	n threshold	Late response	ts orts	
r	TALY	Collec Standa Imports	ted data (a) ard category Exports	Below the exemptio	n threshold Exports	Late response	ts orts No p	Level of details



	Compara	ability		
Example of coherenc	e table between F FTS	TS and other so	urces. BoP	Business Statistics
Concepts and definitions	Community definitions	Community definitions (RoW national definitions)	IMF manual	Activity sectors
Statistical unit/object/population	Single Transactions		Single Transactions (change of ownership)	Firms, loca units
Classification (Nomenclatures)	CN	Institutional sectors	IMF classification	NACE
Geografical break- down	Detailed break- down	EU, Extra-EU, World	Detailed break- down	All partners
Reference period	Monthly	Annual	Quarterly	Annua
Correction method	National correction	National correction	National correction	National correction

Table 19 Justra El Jaco	-		inty O		pace			
Table To . Intra-EU as	/mmetries in v	•	IO) and %, 20	06	Dispatches			
Partner countries								
	IT arrivals	Mirrored dispatches	Discrep. In value	Discrep. In %	IT dispatches	Mirrored arrivals	Discrep. In value	Discrep In %
Belgium	14,544	15,101	-556	-3.7%	9,415	9,445	-30	-0.3
Czech Republic	3,111	3,500	-389	-11.1%	3,226	3,258	-33	-1.0
Denmark	2,299	2,551	-252	-9.9%	2,574	2,688	-113	-4.29
Germany	58,133	59,505	-1,373	-2.3%	42,964	39,716	3,248	8.29
Estonia	64	55	8	15.3%	325	270	55	20.29
Greece	1,799	1,842	-43	-2.3%	6,507	5,772	734	12.79
Spain	14,336	14,027	309	2.2%	23,631	20,274	3,357	16.69
France	31,913	34,587	-2,674	-7.7%	38,211	35,257	2,954	8.49
Ireland	3,750	3,629	121	3.3%	1,687	1,372	315	23.09
Cyprus	54	37	17	44.9%	734	630	104	16.5
Latvia	59	97	-38	-39.6%	315	311	4	1.25
Lithuania	191	238	-47	-19.8%	557	521	36	6.99
Luxembourg	1,232	1,741	-510	-29.3%	557	448	109	24.3
Hungary	3,360	3,348	12	0.3%	3,227	2,838	389	13.79
Malta	170	74	96	129.7%	744	886	-142	-16.09
Netherlands	19,316	18,882	434	2.3%	7,800	7,347	453	6.29
Austria	8,659	9,796	-1,137	-11.6%	7,996	7,626	370	4.99
Poland	5,557	5,765	-209	-3.6%	6,859	6,485	374	5.89
Portugal	1,538			13.7%	3,601	2,960	641	21.79
Slovenia	1,845			-19.6%	2,916	3,426	-510	-14.99
Slovakia	2,093	2,156	-63	-2.9%	1,548	1,590	-42	-2.79
Finland	2,258	1,946	311	16.0%	1,588	1,663	-75	-4.59
Sweden	3,949			0.8%	3,495	3,194	302	9.5%
United Kingdom	12.333			-11.1%	19,758	18,392	1.366	7.49
EU25	192,564	200,316		-3.9%	190,326	176,371	13.955	7.9

Table 18 : Intra-EU asy	mmetries in va	lue (EUR MIO) Arriva	,	Dispatches				
Partner countries	IT arrivals	Mirrored dispatches	Discrep. In value	Discrep. In %	IT dispatches	Mirrored arrivals	Discrep. In value	Discrep In %
Belgium	14,544	15,101	-556	-3.7%	9,415	9,445	-30	-0.3%
Czech Republic	3,111	3,500	-389	-11.1%	3,226	3,258	-33	-1.0%
Denmark	2,299	2,551	-252	-9.9%	2,574	2,688	-113	-4.2%



Quality r							
Table 17 : Dissemina	tion of international	trade statistics					
		Paper/pdf	publications	Electronic publications			
ITALY	News release	Monthly	Quarterly	Other (yearly, etc)	Database	CD/DVD-Rom	Other (fax, email, etc)
2005	x			x	x	x	x
2006	x			x	x	x	x
Action plan	Please report any so	heduled action plan	precising the impler	nentation date.			
Source for 2005 information	2006 Quality Questionnai	e					
Optional comment	Paper/pdf publicat	ons: monthly and	quarterly news real	ease and yearbook]	
						-	

