DATA DISSEMINATION STRATEGIES IN MALAYSIA

h

Department of Statistics, Malaysia

Ð

Outline of Presentation

- Data Dissemination Mode
- Data Dissemination Strategies in ICT Strategic Plan (ISP)
- Databases

З

- Assessing Customer Needs
- Issues and Challenges



Publications


- CDs, books, bulletin, pamphlet published by the Department
- Frequency : yearly, monthly, quarterly and half yearly



Unpublished Data

- Data that has to be extracted but not found in any of the Department's publication.
- Requested data includes tabulation, survey questionnaires, enumeration block map and others

Special Data Dissemination Standards (SDDS)					
	Category of Data	Data Periodicity		Timeliness	
		IMF	DOSM	IMF	DOSM
Inde	ex of Industrial Production	Monthly	Monthly	6 weeks	5 weeks
Sala	aries/Wages (Manufacturing)	Quarterly	Monthly	12 weeks	7 weeks
Con	sumer Price Index (CPI)	Monthly	Monthly	4 weeks	2 weeks
Pro	ducer Price Index	Monthly	Monthly	4 weeks	4 weeks
Exte	ernal Trade	Monthly	Monthly	8 weeks	4 weeks
Nati	onal Accounts	Quarterly	Quarterly	12 weeks	8 weeks
Em	ployment/Unemployment	Quarterly	Quarterly	12 weeks	8 weeks







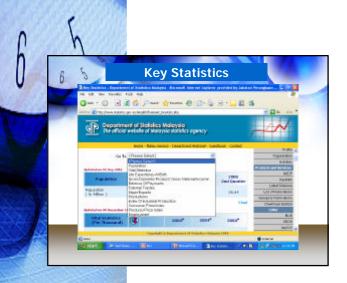
Contents of Website www.statistics.gov.my


✓ Profile

6

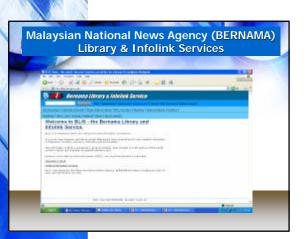
- Organisation Activity ~
- 1
- Product and Services Current Surveys ~
- ~
- List of Publications Synopsis of Publications
- Latest Releases
- Online Order Form
- Key Data Link to SDDS

- ✓ BERNAMA Infolink
 ✓ Calendar of Events









Malaysian National News Agency (BERNAMA) Library & Infolink Services

Data files provided to BERNAMA

- 1. Consumer Price Index (CPI)
- 2. Summary of Trade data
- 3. Malaysian Economy in Brief
- 4. Index of Industrial Production
- 5. Monthly Statistical Bulletin







InfoCEN

Advantages :

✓ Easy access

✓ Timely information

Users :

✓ Economic Planning Unit (EPU)

Formulating plans for national development and administration


✓ Corporate & User Services Division, DOSM

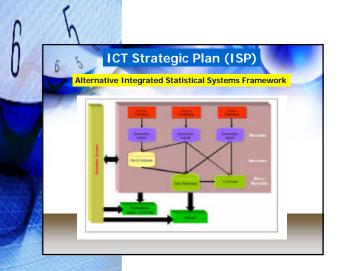
Data requests


Microdata Dissemination

- ✓ 2 per cent sample of the Population and Housing Census data provided to Integrated Public Use Microdata Series (IPUMS), USA and other users
- ✓ 30 per cent sample of the Household Expenditure Survey data provided to higher learning institutions for research purposes












DOSM Data Warehouse

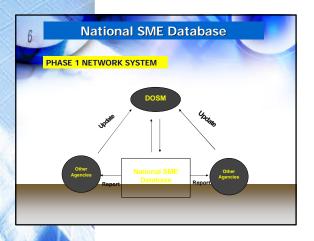
- Small and Medium Enterprise (SME) Database
- ✓ Agriculture Sector Database
- ✓ External Trade Database



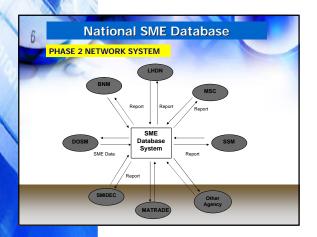















Agriculture Sector Database

The development of Agriculture Sector Database will be carried out in phases:

Phase 1 : 2006

Current data from Agriculture Census 2005 are being imputed

Phase 2 : 2007 onwards

Database will be integrated with data collected from agriculture agencies

Data Warehouse SPEEDMINER ✓ Software used in the development of SME,


- Agriculture and External Trade Database
- ✓ Multi-dimension database
- Do not need to create a cube (Creating cube is time consuming)
- Easy to implement
- ✓ Can handle terabytes of data

No limit of drill down

✓ Web capability

Customer Satisfaction Survey

- 474 respondents (mailing list / subscribers)
- ✓ Findings :



DOSM Strengthening Plan

- Prioritize data needs and usage of administrative data
- ✓ Develop central database
- ✓ Develop metadata repository
- ✓ Develop common national business registries
- ✓ Establish IATC (Inter-Agency Technical Committee) - standardization and harmonization
- facilitate data sharing with other government agencies

Issues and Challenges

- ✓ Knowing Target Audiences
- ✓ Technical & Methodology Development
- ✓ Ethics, Transparency and Confidentiality

