20th London Group Meeting New Delhi, 15-17 October 2014





Update on SEEA
Experimental Ecosystem
Accounts for the
Great Barrier Reef

Mark Lound
Director, Centre of Environment Statistics
Australian Bureau of Statistics



This session

- The Great Barrier Reef Region
- Previous work
- Ecosystem Accounting in Australia
- Format of proposed accounts
- Update on progress
- Challenges
- Key messages

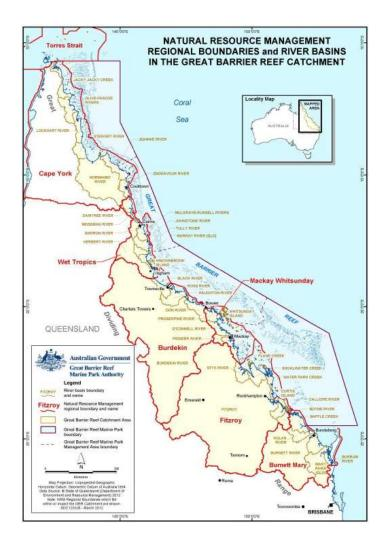





Spatial scope

• Terrestrial: 5 complete, 1 partial NRM regions

Marine : Entire World Heritage Area








Great Barrier Reef Region











Great Barrier Reef Region










Previous and ongoing work

- Land Management: Fitzroy and Livingstone
 Shires
- GBR Land Accounts (experimental)
- Completing The Picture release
- NRM ecosystem accounts. Wentworth Group
- Land to reef processes
- Access Economics/Deloitte work
- GBRMPA various reports
- NERP Monitoring Program





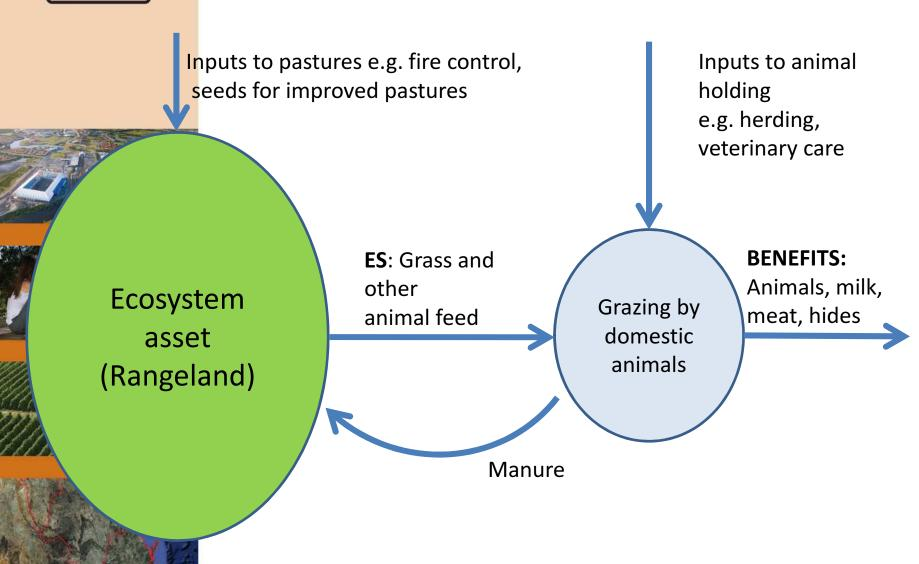


Choice of GBR for Experimental Ecosystem Account

- To test the Experimental Ecosystem Accounting volume of SEEA
- The economic, physical and social interactions within the GBR Region are complex and varied
- There is a lot of data available for the GBR region, especially environmental data
- Previous ABS work with Queensland Government on GBR Land Account
- Support legislated role of GBR Marine Park Authority
- Significant policy area for both Commonwealth and Queensland state government, as well as community interest

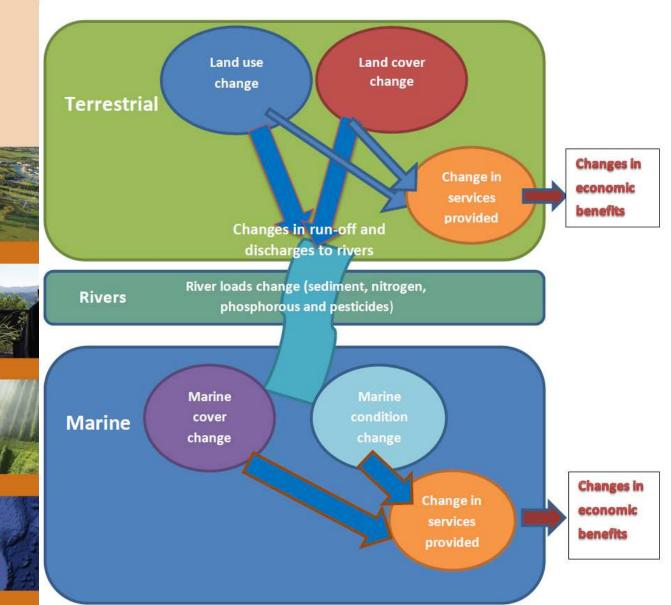


Ecosystem Service view in SEEA EEA






Example flow of accounts








Prioritised List of Accounts

Number of tables	Account	Publication Priority	Physical outputs	Monetary Outputs
1	Land Cover	1	Yes	Yes
2	Land Condition	1	Yes	No
3	Land Use	1	Yes	Yes
4	Terrestrial biodiversity	1	Yes	No
5	Marine Condition	1	Yes	No
6	Marine Biodiversity	1	Yes	No
7	Provisioning – food/nutrition LAND	1	Yes	Yes
8	Cultural – tourism LAND	1	Yes	Yes
9	Physical flow – sediment loads in rivers	1	Yes	No
10	Provisioning – food/nutrition MARINE	1	Yes	Yes
11	Cultural – tourism MARINE	1	Yes	Yes
12	Cultural – indigenous cultural (Written commentary only)	1	No	No
13	<u>Cultural - Recreational</u>	2		
14	Marine Use	2		
15	Provisioning – water	2		
16	River condition	2		
17	Provisioning – timber	2		
18	Provisioning – fibres/materials	2		
19	Regulatory – carbon sequestration	2		
20	Provisioning – biomass energy	2		



Sample accounts



		Cotton			Hay and silage						
			Market	Ecosystem service				Ecosystem service			
Flora agricultural production for	Area	Production	Value	value	Area	Production	Value	value			
fibres and materials	ha	tonnes	\$m	\$m	ha tonnes		\$m	\$m			
Burdekin											
Burnett Mary											
Cape York											
Fitzroy											
Mackay Whitsunday											
Wet Tropics	·						·				

	Tourism Industry Value	Tourism share of							
	Added	regional Value Added	Ecosystem service contribution to Tourism						
				% of regional Value					
	\$m	%	\$m	Added					
Burdekin									
Burnett Mary									
Cape York									
Fitzroy									
Mackay Whitsunday									
Wet Tropics									




Sample summary table

Mackay W	Vhitsun	day																				
	Terrestrial									River				Marine								
	Tourism Food Provision Land condition		1	Forestry		Carbon sequestration		Biodiversity	Solids	Fetrilizer	Nitrogen	Phosphorus	Coral condition	Water quality	Sea grass condition	provision	Food	Kecreation		Biodiveristy		
	index	t	\$	Visito r	\$	t	\$	t	\$	index	t	t	t	t	index	index	index	t	\$	visits	\$	index
2001-02																						
2002-03																						
2003-04																						
2004-05																						
2005-06																						
2006-07																						
2007-08																						
2008-09																						
2009-10																						
2010-11																						
2011-12																						







Challenges

- Biophysical data consistency
- Allocation of services to beneficiaries
- Push to value more recreational and cultural aspects of ecosystem
- Small area economic data
- Developing use cases for Ecosystem Accounts
- Ensuring repeatability and resources





- The GBR is an important asset that is particularly well suited to this kind of project
- Considerable work has already been undertaken
- ABS using this pilot study to test the application of the SEEA EEA
- ABS will be seeking feedback on the work including data sources and methodology
- Importance of building time series with this work

