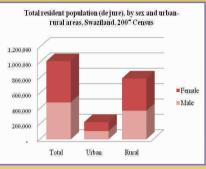
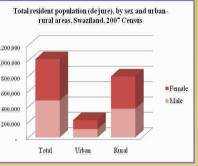
2007 SWAZILAND POPULATION AND HOUSING CENSUS **FACT SHEET ON SELECTED INDICATORS**

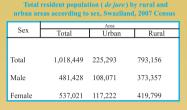


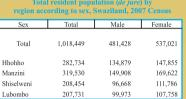


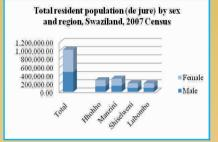
| _ | | | | | | |
|------------|------------|---------|---------|-------------|-------|--------|
| | Population | | | Percentages | | |
| Age groups | Total | Male | Female | Total | Male | Female |
| | | | | | | |
| 0-4 | 127,859 | 63,767 | 64,092 | 12.6 | 13.2 | 11.9 |
| 5-9 | 136,305 | 67,885 | 68,420 | 13.4 | 14.1 | 12.7 |
| 10-14 | 138,229 | 67,688 | 70,541 | 13.6 | 14.1 | 13.1 |
| 15-19 | 126,696 | 60,493 | 66,203 | 12.4 | 12.6 | 12.3 |
| 20-24 | 108,733 | 48,698 | 60,035 | 10.7 | 10.1 | 11.2 |
| 25-29 | 85,530 | 38,978 | 46,552 | 8.4 | 8.1 | 8.7 |
| 30-34 | 62,376 | 29,753 | 32,623 | 6.1 | 6.2 | 6.1 |
| 35-39 | 52,247 | 24,822 | 27,425 | 5.1 | 5.2 | 5.1 |
| 40-44 | 40,402 | 18,088 | 22,314 | 4.0 | 3.8 | 4.2 |
| 45-49 | 34,754 | 15,762 | 18,992 | 3.4 | 3.3 | 3.5 |
| 50-54 | 26,908 | 12,668 | 14,240 | 2.6 | 2.6 | 2.7 |
| 55-59 | 21,067 | 10,045 | 11,022 | 2.1 | 2.1 | 2.1 |
| 60-64 | 18,816 | 7,724 | 11,092 | 1.8 | 1.6 | 2.1 |
| 65-69 | 14,753 | 6,211 | 8,542 | 1.4 | 1.3 | 1.6 |
| 70-74 | 9,009 | 3,554 | 5,455 | 0.9 | 0.7 | 1.0 |
| 75-79 | 6,818 | 2,543 | 4,275 | 0.7 | 0.5 | 0.8 |
| 80 + | 6,989 | 2,306 | 4,683 | 0.7 | 0.5 | 0.9 |
| Not stated | 958 | 443 | 515 | 0.1 | 0.1 | 0.1 |
| | | | | | | |
| Total | 1,018,449 | 481,428 | 537,021 | 100.0 | 100.0 | 100.0 |







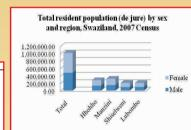


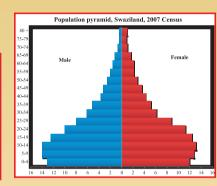


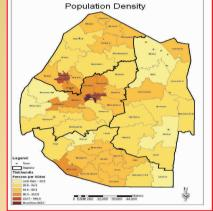
Total resident population (de jure) by rural and urban areas according to sex, Swaziland, 2007 Census

| | | Area | | | | |
|---|--------|-----------|---------|---------|--|--|
| ı | Sex | Total | Urban | Rural | | |
| ı | | | | | | |
| ı | | | | | | |
| ı | Total | 1,018,449 | 225,293 | 793,156 | | |
| ı | | | | | | |
| ı | Male | 481,428 | 108,071 | 373,357 | | |
| ı | | | | | | |
| | Female | 537,021 | 117,222 | 419,799 | | |

| Sex | Total | Male | Female |
|------------|-----------|---------|---------|
| Total | 1,018,449 | 481,428 | 537,021 |
| Hhohho | 282,734 | 134,879 | 147,855 |
| Manzini | 319,530 | 149,908 | 169,622 |
| Shiselweni | 208,454 | 96,668 | 111,786 |
| Lubombo | 207,731 | 99,973 | 107,758 |

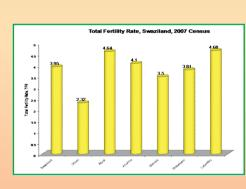


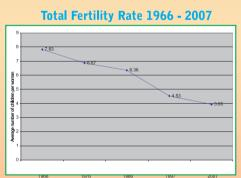


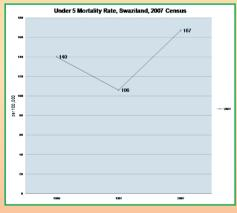


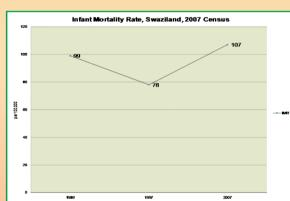
FERTILITY

MORTALITY



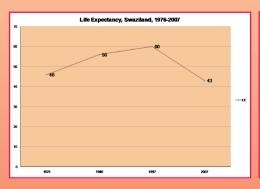


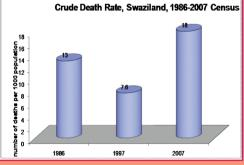


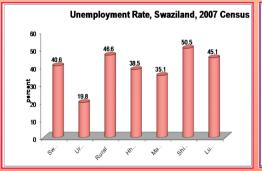


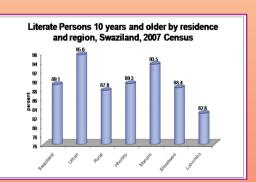
LIFE EXPECTANCY

LITERANCY









HOUSEHOLDS

