

Session 12. UNSD collection of vital statistics



UN international demographic data collection

- Based on sending a set of questionnaires to national statistics authorities
- The major vehicle for dissemination of population and vital statistics is the UN Demographic Yearbook (DYB)



http://unstats.un.org/unsd/demographic/products/dyb/dyb2.htm

Demographic Yearbook (DYB)



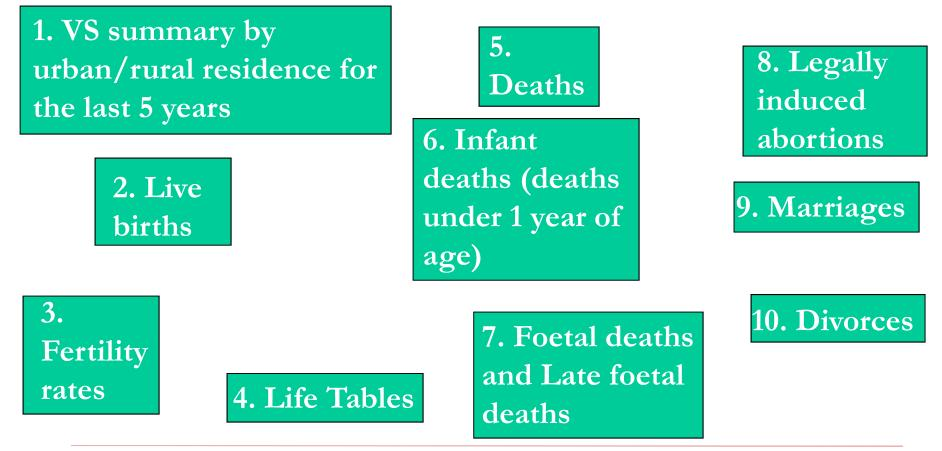
- Vital statistics
- Population estimates
- International migration
- Population and housing censuses
 - General characteristics
 - Economic characteristics
 - Housing
 - Household characteristics



- Quality
- Methods



Collection of tables distributed in 10 sections:



Demographic Yearbook (DYB)

International comparability depends on:

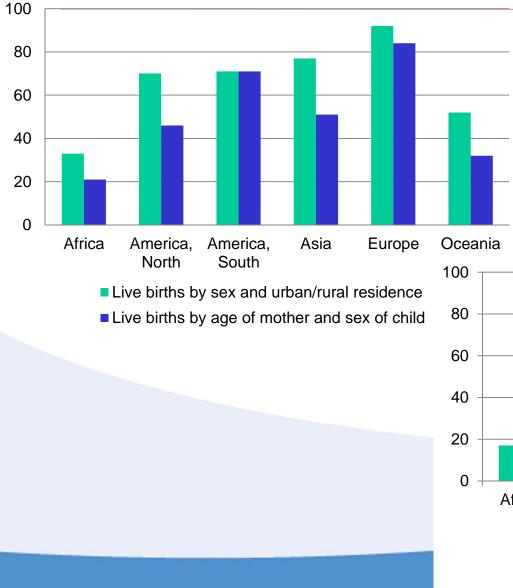
- Completeness and accuracy of data
- Differences in statistical definitions
- Diverse tabulation procedures
- Figures coming different types of

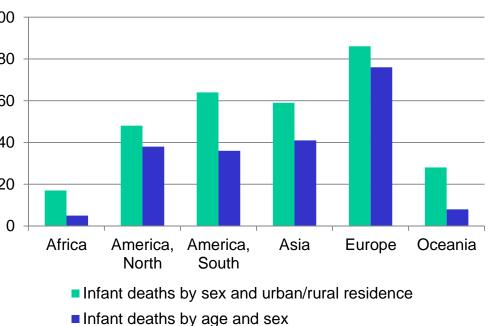
sources



How complete are the data sent from countries?

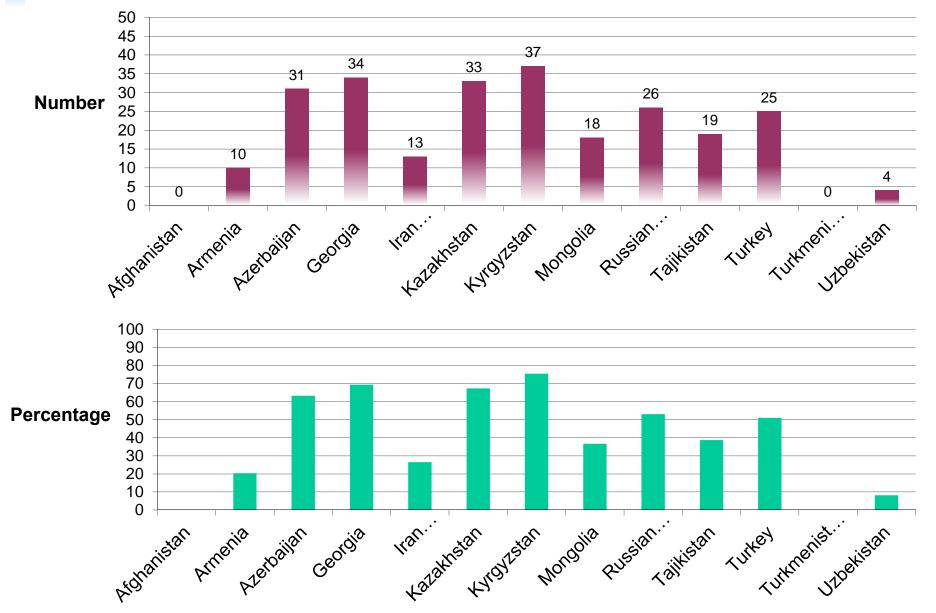
Percentage of countries that sent data to UNSD in the last five years







VS tables provided in the last five years





A look at specific tables, last 5 years

Table E01 – Live births by sex and urban/rural residence						
	2010	2011	2012	2013	2014	
Afghanistan						
Armenia	\checkmark	\checkmark	\checkmark	\checkmark	\checkmark	
Azerbaijan	\checkmark	\checkmark	\checkmark	\checkmark		
Georgia	\checkmark	\checkmark	\checkmark	\checkmark		
Iran (Islamic Republic of)	\checkmark	\checkmark	\checkmark	\checkmark		
Kazakhstan	\checkmark	\checkmark	\checkmark	\checkmark		
Kyrgyzstan	\checkmark	\checkmark	\checkmark	\checkmark	\checkmark	
Mongolia	\checkmark	\checkmark	\checkmark	\checkmark	\checkmark	
Russian Federation	\checkmark	\checkmark	\checkmark	\checkmark	\checkmark	
Tajikistan	\checkmark	\checkmark	\checkmark	\checkmark		
Turkey	\checkmark	\checkmark	\checkmark	\checkmark		
Turkmenistan						
Uzbekistan	\checkmark	\checkmark	\checkmark	\checkmark		



A look at specific tables, last 5 years

Table E04 – Live births by age of mother and sex of child					
	2010	2011	2012	2013	2014
Afghanistan					
Armenia					
Azerbaijan	\checkmark		\checkmark	\checkmark	
Georgia	\checkmark	\checkmark	\checkmark	\checkmark	
Iran (Islamic Republic of)		\checkmark	\checkmark	\checkmark	
Kazakhstan			\checkmark	\checkmark	
Kyrgyzstan	\checkmark	\checkmark	\checkmark	\checkmark	
Mongolia	\checkmark		\checkmark	\checkmark	\checkmark
Russian Federation	\checkmark	\checkmark			
Tajikistan					
Turkey	\checkmark	\checkmark	\checkmark	\checkmark	
Turkmenistan					
Uzbekistan					

A look at specific tables, last 5 years

Table H02 – Infant deaths by age and sex						
	2010	2011	2012	2013	2014	
Afghanistan						
Armenia						
Azerbaijan	\checkmark	\checkmark	\checkmark	\checkmark		
Georgia	\checkmark	\checkmark	\checkmark	\checkmark		
Iran (Islamic Republic of)						
Kazakhstan			\checkmark	\checkmark		
Kyrgyzstan	\checkmark	\checkmark	\checkmark	\checkmark		
Mongolia						
Russian Federation	\checkmark	\checkmark	\checkmark			
Tajikistan						
Turkey	\checkmark	\checkmark	\checkmark	\checkmark		
Turkmenistan						
Uzbekistan						

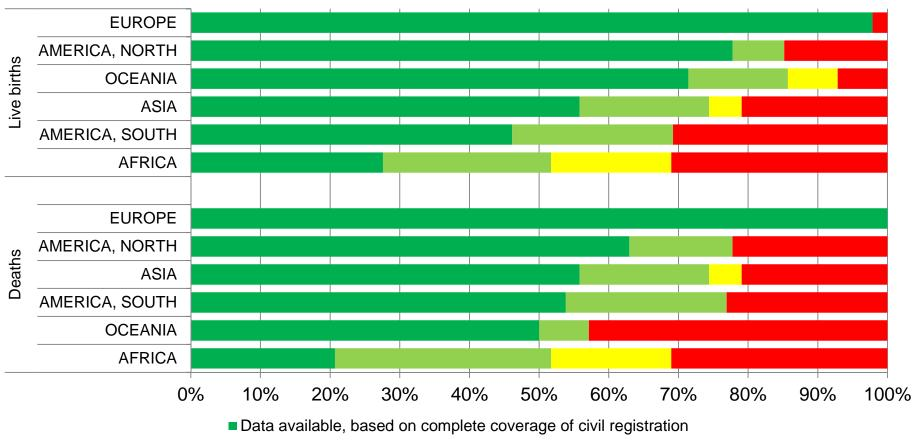


What is the quality of data sent from countries?



Availability and quality of VS

Percentage of countries

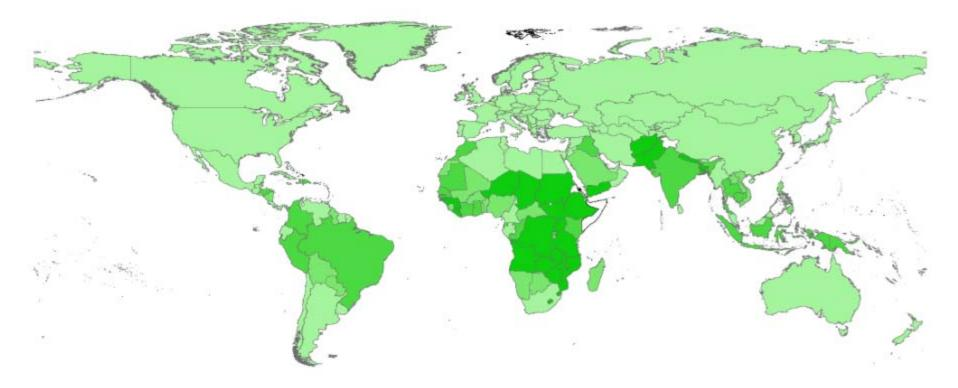


- Data available, based on incomplete coverage of civil registration
- Data available, based on censuses and sample surveys
- Data not available

As of December 2014

Civil registration coverage worldwide

Coverage of birth registration

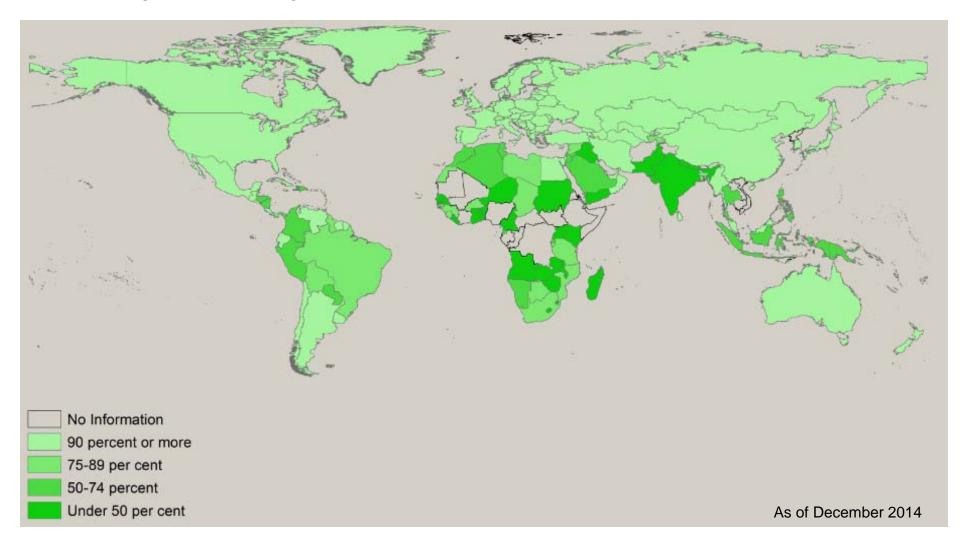


No Information 90 percent or more 75-89 per cent 50-74 per cent Under 50 per cent

As of December 2014

Civil registration coverage worldwide

Coverage of death registration





Importance of providing data and metadata for dissemination

Enabling social and public health studies

Representation in the international setting

International comparability

Informed decisions at the national and international level



