COUNTRY PRACTICE IN ENERGY STATISTICS

Topic/Statistics: Energy balances

Institution/Organization: Agency for Statistics of Bosnia and Herzegovina

Country: Bosnia and Herzegovina

Date: 27.03.2012

CONTENTS

Al	bstract	3
1.	General information	5
	1.1. Name of the statistics/topic	
	1.2. History and purpose	
	1.3. Reference period.	
	1.4. Frequency	
	1.5. Dissemination	
	1.6. Regional level	
	1.7. Main users	
	1.8. Responsible authority	
	1.9. Legal basis and legally binding commitments	
	1.10. Resource requirements	
	1.11. International reporting	
	1.11. International reporting	/
2.	Statistical concepts, methodology, variables and classifications	7
	2.1. Scope 7	
	2.2. Definitions of main concepts and variables	7
	2.3. Measurement units	
	2.4. Classification scheme	
	2.5. Data sources	
	2.6. Population	
	2.7. Sampling frame and sample characteristics.	
	2.8. Collection method	
	2.9. Survey participation/response rate	
2	The state of all and desired and are	Λ
э.	The statistical production process	
	3.2. Data editing	
	3.3. Imputation	
	3.4. Grossing up procedures	
	3.5. Analytical methods	10
4.	Dissemination	10
	4.1. Publications and additional documentation	10
	4.2. Revisions	
	4.3. Microdata	11
	4.4. Confidentiality	11
_		
5.	Quality	
	5.1. Relevance	
	5.2. Accuracy	
	5.3. Timeliness and punctuality	
	5.4. Accessibility	
	5.5. Comparability	
	5.6. Coherence and consistency	13
6.	Future plans	13
		1.5

Abstract

Write a short abstract of the statistics, and try to limit it to one page. The purpose of the abstract is to give the reader a general overview of the statistics/topic. It should therefore include a brief overview of the background and the purpose of the statistics, the population, the sample (if relevant), the main data sources, and the main users of the statistics. The abstract should also mention what is the most important contribution or issue addressed in the country practice (e.g. the practice deals with challenges of using administrative data, using of estimation, quality control, etc.). If there are other elements that are considered important, please feel free to include them in the abstract.

Keep in mind that all relevant aspects of the statistical production will be covered in more detail under the different chapters in the template. Therefore, the abstract should be short and focused on the key elements. What the most important elements are can vary from statistics to statistics, but as a help to write an abstract you can use the table below. The table can either replace a text or can be filled out in addition to writing a short text.

The energy statistics in BiH is quite new statistical branch, development was started with SIDA project - Swedish International Development Agency. The basic goal of the project was to establish the energy statistics in BiH according to Regulation 1099/2008 on energy statistics. The following energy balances for BiH were produced, referent 2010: electricity and heat, natural gas, coal and cokeoven coke.

BHAS also collecting monthly data on electricity production, fuel consumption and fuel stock in thermal power stations, as monthly data on natural gas.

BHAS was reporting on energy prices for natural gas and electricity according to methodology by Eurostat.

Key elements		
Name of the statistics	Energy Statistics	
Background and purpose of the statistics	Achieve the Action Plan for a common approach in the development of energy statistics in the Energy Community, and provide energy statistics available at a UNECE / IEA / Eurostat methodology	
Population, sample and data sources		
Main users	Relevant state and entity level Ministry, other country institutions involved in this field, international organisation	
Important contribution or issue addressed	Implementation Regulation 1099/2008 on energy statistics	

1. General information

1.1. Name of the statistics/topic

The statistics/topic could either be a specific energy statistics (e.g. electricity production) or a topic within energy statistics (e.g. energy balances). For more information, please see Section III of the Instructions.

Energy balances

1.2. History and purpose

State when the statistics were first published.

In accordance with the conclusions of the Energy Community Secretariat (ESC) on energy statistics in 2009, Bosnia and Herzegovina was obligated to achieve the Action Plan for a common approach in the development of energy statistics in the Energy Community, and provide energy statistics available at a UNECE / IEA / Eurostat methodology. Agency for Statistics of BiH has already submitted the data tables for electricity, natural gas and coal.

During 2012 statistics will be conduct a pilot study for oil and petroleum products. Also it will be initiated the first steps in introduction of statistical standards and definitions for conducting research on renewable energy sources; best practices in data collection and administrative data sources through the implementation of the Eurostat/IEA/OECD Annual Questionnaire; as well as principles and methods of energy balance.

Describe briefly the main purpose of producing the statistics and why it is relevant.

Energy Community is committed to build common approach to energy statistics based on IEA/Eurostat methodology, UNECE/ IEA/Eurostat reporting format, compliance and submission of annual reports to IEA in unified questionnaires format and gradual implementation of frequency requirements defined in Directive 1099/2008/EC.The Contracting Party defined concrete activities and measures, responsible institutions and time frame for implementation. Agency for Statistics of BiH play important role in implementation of these activities.

1.3. Reference period

State the time period the data are collected for.

Energy balances for BiH were produced, referent 2010: electricity and heat, natural gas, coal and coke-oven coke

1.4. Frequency

Specify how often the statistics are disseminated (e.g. annually, monthly, quarterly, etc.). If the statistics are not produced at regular intervals, state at what times they have been produced in the past and the main reasons behind the irregularities.

For energy commodity, annually frequency Electricity and natural gas, monthly frequency Energy prices, semi-annually frequency

1.5. Dissemination

Describe how the statistics are published (e.g. printed publications, online publications, online databases, etc.). If applicable, include the web address to the main website of the statistics.

http://www.bhas.ba/index.php?option=com_saopstenje&cbvrsta_istrazivanja=18&cbgodina_saopstenja=2010&pregled=2

1.6. Regional level

State the lowest geographical level (e.g. administrative regions, municipalities, etc.) for which the statistics are made available to the public.

Administrative region: Federation of Bosnia and Herzegovina

Administrative region: Republika Srpska

1.7. Main users

Identify the key users of the data and the main applications. Include both internal and external users, and if possible try to distinguish between end users and others.

Agency for Statistics of BiH

Ministry of Foreign Trade and Economic Relationship

Independent System Operator in BiH

State Electricity Regulatory Commission, SERC

Eurostat, IEA, UNSD

1.8. Responsible authority

Write the name of the institution and department/office with the main responsibility for disseminating the statistics (e.g.: Statistics Norway, Department of Economics, Energy and the Environment).

Agency for Statistics of BiH. Environment, Energy and Transport Statistics Department

1.9. Legal basis and legally binding commitments

State the national legal basis for the data collection. Include a complete reference to the constitutional basis, and web address to an electronic version (e.g.: The Statistics Act of 16 June 1989 No. 54, §§2-2 and 2-3, http://www.ssb.no/english/about_ssb/statlaw/forskrift_en.html).

Law on Statistics of BiH

http://www.bhas.ba/dokumenti/stat.zakon-en.pdf

If the data collection is not based on a legal basis, give a short description of other agreements or volunteer arrangements.

Memorandum of understanding between BHAS and SERC, signed 2010

Gentlemen's agreement with other institutions

If applicable, give reference to national and international commitments that are legally binding (e.g. EU statistical legal acts).

1.10. Resource requirements

Specify how the production of the statistics is financed (e.g. over the ordinary budget, project based support, financial support from other institutions or organization). If applicable, state the contracting entity (e.g.: Ministry, EU Commission, OECD). A contracting entity is any entity which is ordering a survey or the compilation of a statistics, and paying for it

Ordinary annual budget of statistical institutions

Specify the resource requirements for producing the statistics (e.g. man-labour days, number of workers involved in the statistical production process of the statistics/topic in question).

1.11. International reporting

List any international organizations and names of reporting schemes that the statistics are reported to. If available, also include the website where the reported data are published (e.g. International Energy Agency, Monthly Oil Statistics, UNSD, etc.).

Estat-energy@ec.europa.eu Support.stat@unece.org wed@iea.org

2. Statistical concepts, methodology, variables and classifications

2.1. Scope

Describe the scope of the statistics (e.g. the statistics cover supply and use of all energy products in Norway, classified according to International Standard Industrial Classification of All Economic Activities – ISIC).

Nace Rev 1.1

Companies engaged in the production of electricity and thermal energy, electricity transmission, electricity distribution, energy and fuel consumption in the industry by type of energy;;

Companies engaged in production of coal, to form companies that are engaged in the coal trade; Supply of natural gas;

Survey for oil refineries; Survey on the production of oil derivatives, survey of exploration of oil derivatives trading.

2.2. Definitions of main concepts and variables

Describe the main concepts (e.g.: territory principle, resident principle, net calorific value, gross calorific value).

 $Implementation\ Manual\ for\ Energy\ Statistics,\ Eurostat\ /\ IEA\ /\ OECD,\ 2004,\ as\ well\ as\ principles\ and\ methods\ of\ energy\ balance,\ Eurostat$

Describe the main variables (e.g. how are the different energy products defined in the statistics? How are production, intermediate consumption, final consumption, transformation, feed stock, the energy sector, etc. defined?).

2.3. Measurement units

Describe in what unit the data is collected (e.g. physical unit (m3, metric tons), monetary unit (basic prices, market prices)). Describe in what unit the data is presented. Describe if the calorific values are collected (e.g. on a net vs. gross basis) and how they are used.

If applicable, describe the density of the energy product(s) and the estimated *thermal efficiency coefficients* of different energy products and consumer groups or by appliance. Thermal efficiency coefficient indicates the share of the energy products which is actually usable for end consumption. Descriptions of density and thermal efficiency coefficient could alternatively be put in an annex.

2.4. Classification scheme

Include references to relevant international and national standard classifications. If national, give a brief description of the standards. If available, include web addresses to the electronic version of the standards).

2.5. Data sources

Give an overview of the different data sources used in the collection and compilation of the statistics/topic (e.g. household survey, enterprise/establishment survey, administrative data/registers, foreign trade statistics, production statistics and other primary/secondary data sources).

Examples of administrative sources/registers are: business register for enterprises and establishments, population register, land register, housing and building registers, tax registers, international trade registers, etc.

Federal office Statistics of BiH Institute of statistics RS Agency for statistics- foreign trade statistics Independent System Operator in BiH State Electricity Regulatory Commission, SERC

2.6. Population

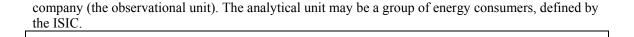
Describe the entire group of units which is the focus of the statistics (the population).

Specify the following statistical units:

- Reporting unit
- Observational unit
- Analytical unit

Examples of different kind of statistical units include: enterprise, enterprise group, kind-of-activity unit (KAU), local unit, establishment, homogeneous unit of production.

In most cases the reporting unit, observational unit and analytical unit are identical, but there are examples where this is not the case. In electricity statistics, you may find that energy companies (the reporting unit) provide data about different consumers like the individual household or manufacturing



2.7. Sampling frame and sample characteristics

Describe the type of *sampling frame* used in the collection and compilation of the statistics (e.g. list, area or multiple frames). A sampling frame is the source material or device from which a sample is drawn. Note that the sampling frame might differ from the population.

For each survey(s) used for the compilation of the statistics, specify the *sampling design* (e.g. random, stratified, etc.). Describe the routines employed for updating the sample. Include information about the sample size, and discuss to what extent the sample covers the population (e.g. energy consumption in the sample compared to total energy use by the population).

Note that chapter 2.7: Sample frame and sample characteristics may overlap with chapter 3.4: Grossing up procedures.

2.8. Collection method

For each survey used for the compilation of the statistics/topic, describe how the data are collected (e.g. face-to-face, telephone, self-administered, paper and internet-based questionnaires, or administrative data and registers).

In this moment, collection method for all surveys is exclusively paper questionnaire.

2.9. Survey participation/response rate

For each survey used for the compilation of the statistics/topic, specify the average response rate, or refer to response rates for specific surveys conducted.

3. The statistical production process

3.1. Data capture and storage

Describe how the data is captured and stored (e.g. if the respondent replies using Internet-based questionnaire, the received data are electronically transferred to the production database. Paper questionnaire responses are keyed manually to the production database).

There are electronic database for all paper questionnaires

3.2. Data editing

Describe the regular routines employed for detecting and correcting errors. This may include:

• Manual routines for detecting and correcting errors

- Automatic error-detection (and correction)
- Micro- and macro editing procedures
- Data validation procedures
- Outlier identification
- Processes and sources used for quality controls

Agency for statistics BiH collects and distributes statistics of Bosnia and Herzegovina in accordance with internationally accepted standards, based on data submitted by the Entity statistical officies, or the data collected directly by Agency. When collecting and processing statistics of Bosnia and Herzegovina, the Entity statistics have to apply the standards and practices Agency, and submit data in accordance with the Agency's requirements.

3.3. Imputation

Describe the principles for imputation and the assumptions that these principles are based on. Note that this chapter may overlap with chapter 3.2: Data editing and chapter 5.2: Accuracy

3.4. Grossing up procedures

Describe how the population is divided into strata and what statistical models the estimations in the strata are based on. Describe how sub-indices are combined into aggregate indices and how uncertainty is estimated.

3.5. Analytical methods

Give a description of any analytical methods used to adjust the data (e.g.: seasonal adjustment and temperature adjustment). A more detailed description of the analytical method can also be included as an annex.

4. Dissemination

4.1. Publications and additional documentation

Describe the form of dissemination of the statistics/topics in question (e.g. printed publications, website, etc.). Please provide relevant website link(s) if available.

http://www.bhas.ba/index.php?option=com_saopstenje&cbvrsta_istrazivanja=18&cbgodina_saopstenja=2010&pregled=2

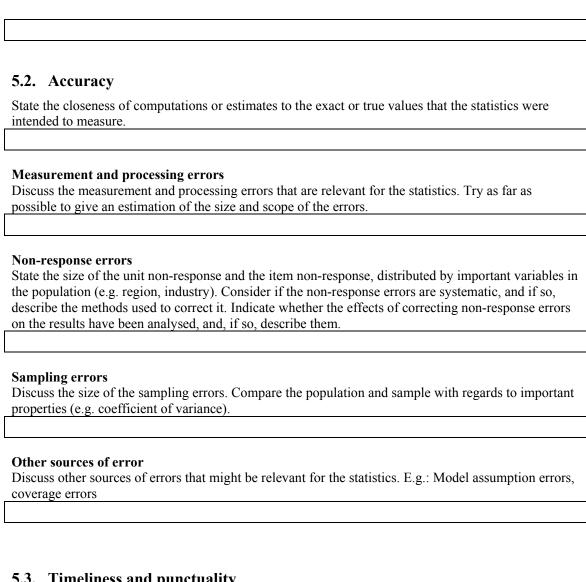
Give a complete reference to publicly available statistics databases where data from the statistics can be extracted. Include web addresses if available online.

Indicate whether you charge users for access to the statistics at any level of aggregation.		
4.2. Revisions		
Describe the current revision policies. E.g.: Is historical data revised when new methodology, new		
definitions, new classifications etc. are taken into use? Is the data continuously revised, or is the data		
revised at certain points in times (e.g. every third year, annually, etc.)?		
If applicable, describe any major conceptual or methodological revisions that have been carried out for this statistic/topic in the past.		
4.3. Microdata		
Describe how microdata are stored.		
Specify if microdata are available for scientific and/or public use. If so, describe under what conditions these are made available.		
4.4. Confidentiality		
·		
Describe the legal authority that regulates confidentiality, and what restrictions are applied to the publication of the statistics.		
Describe the criteria used to suppress sensitive data in statistical tables (cell suppression).		
Describe the effectia asea to suppress sensitive data in statistical tables (cen suppression).		
Describe how confidential data are handled.		
Describe any confidentiality standards that go beyond what is legally required.		

5. Quality

5.1. Relevance

State to which degree the statistical information meet the real needs of clients/users.



5.3. Timeliness and punctuality

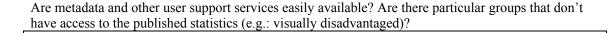
Specify the time between the end of the reference period and publication.

If the statistics are published both as preliminary and final figures, specify the time between publication of preliminary and final figures. You should also point out whether the publication date is set according to certain rules (e.g. advance release calendar, a specific day or prior to other publications).

Point out if there have been any major discrepancies between the planned publication date and the actual publication date in recent years. If so, state the length of this discrepancy and its cause.

5.4. Accessibility

Describe how easily accessible the statistics are. In particular, is there an advance release calendar to inform the users about when and where the data will be available and how to access them?



5.5. Comparability

Discuss the comparability of the statistics over time, geographical areas and other domains.

Comparability over time

Discuss comparability over time and include information about whether there have been any breaks in the time series of the statistics and why. Also describe any major changes in the statistical methodology that may have had an impact on comparability over time.

Comparability over region

Discuss comparability over geographical areas, and include information about whether the statistics are comparable to relevant statistics published by other countries and/or international organisations.

Comparability over other domains

Discuss comparability over domains, and include information about whether the statistics are comparable between different industries, different types of households etc.

5.6. Coherence and consistency

Discuss the coherence/consistency between preliminary and final figures.

Discuss the coherence/consistency between monthly, quarterly or yearly statistics within the same subject area. Can the results of different frequencies for the same reference period be combined in a reliable manner?

Discuss the coherence/consistency with other related statistics (also those produced by other institutions/organisations on the same subject).

6. Future plans

Are there any current or emerging issues that will need to be addressed in the future? These could include gaps in collection, timeliness issues, data quality concerns, funding risks, confidentiality concerns, simplifications to reduce respondents' burden etc.?

During 2012 statistics will be conduct a pilot study for oil and petroleum products. Also it will be initiated the first steps in introduction of statistical standards and definitions for conducting research on renewable energy sources; best practices in data collection and administrative data sources through the implementation of the Eurostat/IEA/OECD Manual for Energy Statistics; as well as principles and methods of energy balance.

Annexes

Illustrations and flowcharts

Illustrations and flowcharts are useful to summarize information and to get a better overview of the statistical production process. Illustrations and flowcharts can either be places in annexes or be included under relevant paragraphs in the template.

E.g.:

- A conceptual flowchart which illustrates the flow of data in the production of the statistics.
- A flowchart which illustrates the main tasks in the production process and the dependency between them.

Time schedule

Include a time schedule for the different phases of the statistical production process. The statistical production process *may* be divided into the following phases. Phase 1-3 may only be relevant for when a new statistics/survey is set up.

- 1. Clarify needs (e.g. map users needs, identify data sources)
- 2. Plan and design (e.g. plan and design population, sample size, how to analyze and edit data)
- 3. **Build** (e.g. build and maintain production system, test production system)
- 4. **Collect** (e.g. Establish a frame, draw the sample, collect data)
- 5. Edit (e.g. identify and code micro data, edit data, imputation)
- **6. Analyse** (e.g. quality evaluation, interpret, analyse)
- 7. **Disseminate** (e.g. publish data, user contact)

Ouestionnaires

Include the complete questionnaire(s)/survey form(s) used

Example of publication tables

Include an example of a typical table published for the statistics. Include web addresses if available online.

Detailed description on analytical methods

If relevant, a detailed description of analytical methods used in the statistical production (like seasonal adjustment, temperature adjustment etc.) may be described in an annex. A short description can also be included in chapter 3.5: Analytical methods or under other suitable chapters.