

Agenda item 5 Update of the revamped SDG global indicator database website

Daniel Eshetie

13th IAEG-SDGs Meeting | Plenary sessions
Bangkok, Thailand
8 November 2022

On 23 September 2021, the new <u>Global SDG Indicators Data Platform</u> was launched. On 07 March 2022, a further improved version was released taking into account feedback by users. https://unstats.un.org/sdgs/dataportal

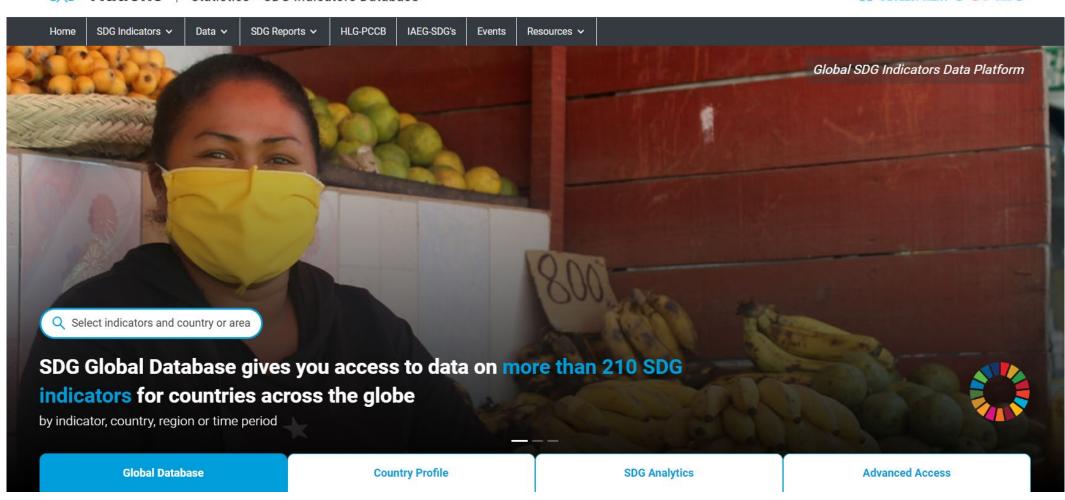




Department of Economic and Social Affairs

Statistics • SDG Indicators Database





New and user-friendly interface to the Global Sustainable Development Goal Indicators Database – for example, you can save and share queries

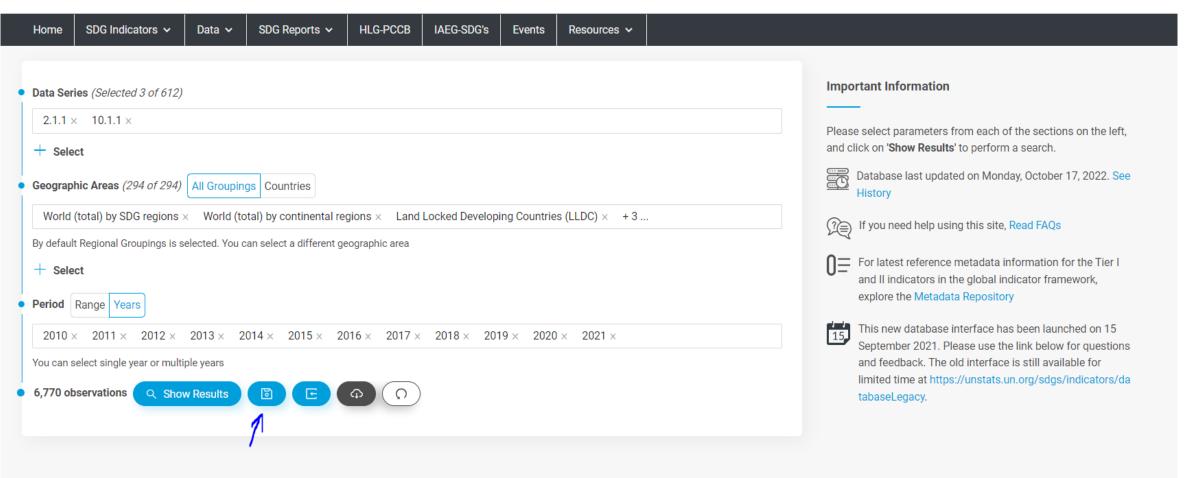




Department of Economic and Social Affairs

Statistics • SDG Indicators Database





Access to the SDG Country Profiles

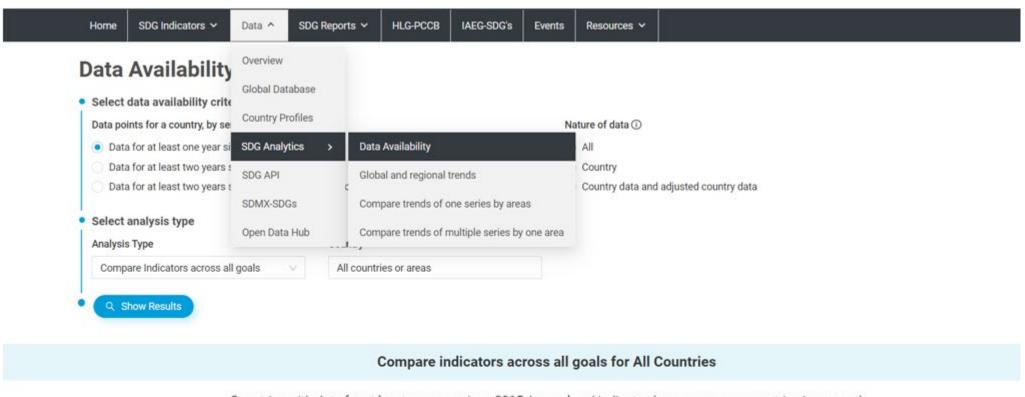
United Nations » Department of Economic and Social Affairs » Statistics Division » Country Profiles



Department of Economic and Social Affairs

SUSTAINABLE GOALS **Nations** Statistics • SDG Indicators Database SDG Indicators > SDG Reports 🗸 IAEG-SDG's Resources 🗸 Data 🗸 HLG-PCCB Events SDG Country Profile Bolivia (Plurinational State of) Q Select a country Population and migration National accounts and labour market Trade and balance of payments Environment No Poverty NO POVERTY No Poverty Zero Hunger (i) </> End poverty in all its forms everywhere Good Health and Well-being Quality Education Gender Equality The proportion of the population living below the extreme poverty line declined from 15.0 % in 1992 to 5.0% Clean Water and Sanitation in 2018. Affordable and Clean Energy Proportion of population below the international poverty line (percent) Decent Jobs and Economic

Entirely new SDG Analytics: allows the interactive analysis of data availability, to review global and regional trends for individual indicators (data series) and to compare trends for countries and areas and for different indicators (data series).



Countries with data for at least one year since 2015, by goal and indicator (average across countries in percent)





Data Availability

Compare indicators across all goals for All Countries

Countries with data for at least one year since 2015, by goal and indicator (average across countries in percent)

</> Embed

1 NO POWERTY	2 ZERO HUNDER	3 GOOD HEALTH AND NELL-BEING	4 QUALITY EDUCATION	5 GENEER EQUALITY	6 CLEAN WATER AND SANITATION	7 AFFORDABLE AND CLEAN ENERGY	8 DECENT WERK AND ECONEMIS GROWTH	9 NEUSTRY, INDOCATION AND INTRASTRUCTURE	10 REDUCED NEODALITIES	11 SUSTAINABLE CITIES AND COMMUNITIES	12 RESPONSIBLE CONSUMPTION AND PRODUCTION	13 CLINATE ACTION	14 HE BELDWANER	15 URE OHLAND	16 PEACE, JUSTICE AND STRONG	17 FARTNERSHIPS FOR THE GOALS
	(((l di	⊜"			*						≈≈≈	4.2	HSTRUTTORS	
∏¥ ₽₽ ŧ∏		- ₩		Į	Å	÷ O	111		₹	A	∞)	<u> </u>		&
1.1.1 67.1%	2.1.1 69.4%	3.1.1 94.8%	4.1.1 73.1%	5.1.1 48.7%	6.1.1 66.8%	7.1.1 100%	8.1.1 100%	9.1.1 10.4%	10.1.1 51.8%	11.1.1 50.3%	12.1.1 42.7%	13.1.1 70.3%	14.1.1 64.4%	15.1.1 100%	16.1.1 72.8%	17.1.1 80.8%
1.2.1 60.1%	2.1.2 76.7%	3.1.2 83.9%	4.1.2 64.2%	5.2.1 79.8%	6.2.1 73.1%	7.1.2 97.9%	8.2.1 92.2%	9.1.2 92.6%	10.2.1 63.2%	11.2.1 66.8%	12.2.1 0.0%	13.1.2 66.8%	14.2.1 16.1%	15.1.2 97.9%	16.1.2 0.0%	17.1.2 80.8%
1.2.2 9.8%	2.2.1 63.7%	3.2.1 99.5%	4.2.1 31.6%	5.2.2 0.0%	6.3.1 34.1%	7.2.1 99.0%	8.3.1 42.5%	9.2.1 100%	10.3.1 25.4%	11.3.1 0.0%	12.2.2 99.5%	13.1.3 57.9%	14.3.1 17.1%	15.2.1 86.2%	16.1.3 12.1%	17.2.1 56.0%
1.3.1 63.6%	2.2.2 55.4%	3.2.2 99.5%	4.2.2 82.9%	5.3.1 49.7%	6.3.2 42.2%	7.3.1 95.3%	8.4.1 0.0%	9.2.2 78.8%	10.4.1 92.2%	11.3.2 0.0%	12.3.1 100%	13.2.1 0.0%	14.4.1 29.5%	15.3.1 63.2%	16.1.4 17.6%	17.3.1 95.9%
1.4.1 99.5%	2.2.3 98.4%	3.3.1 68.4%	4.3.1 36.8%	5.3.2 29.2%	6.4.1 93.8%	7.a.1 67.9%	8.4.2 99.5%	9.3.1 32.6%	10.4.2 35.2%	11.4.1 11.6%	12.4.1 86.0%	13.2.2 14.8%	14.5.1 94.4%	15.4.1 97.9%	16.2.1 32.1 %	17.3.2 93.8%
1.4.2 10.0%	2.3.1 21.5%	3.3.2 99.5%	4.4.1 45.6%	5.4.1 15.7%	6.4.2 91.2%	7.b.1 74.1 %	8.5.1 48.7%	9.3.2 47.7%	10.5.1 64.0%	11.5.1 70.3%	12.4.2 26.5%	13.3.1 31.2%	14.6.1 66.3%	15.4.2 72.0%	16.2.2 33.4%	17.4.1 60.6%
1.5.1 70.3%	2.3.2 10.1%	3.3.3 73.3%	4.5.1 41.5%	5.5.1 92.0%	6.5.1 100%		8.5.2 58.8%	9.4.1 72.2%	10.6.1 100%	11.5.2 61.4%	12.5.1 15.7%	13.a.1 0.0%	14.7.1 54.4%	15.5.1 100%	16.2.3 22.8%	17.5.1 0.0%
1.5.2 61.4%	2.4.1 0.0%	3.3.4 99.5%	4.6.1 7.8%	5.5.2 66.1%	6.5.2 54.1%		8.6.1 71.0%	9.5.1 60.1%	10.7.1 1.0%	11.5.3 59.9%	12.6.1 38.3%	13.b.1 0.0%	14.a.1 18.6%	15.6.1 99.5%	16.3.1 13.8%	17.6.1 97.9%
1.5.3 66.8%	2.5.1 54.9% 2.5.2 44.6%	3.3.5 99.5%	4.7.1 31.2%	5.6.1 20.7%	6.6.1 68.7%		8.7.1 36.5%	9.5.2 54.4%	10.7.2 71.0%	11.6.1 22.3%	12.7.1 7.3%		14.b.1 76.2%	15.7.1 0.0%	16.3.2 78.8%	17.7.1 46.5%
1.5.4 57.9% 1.a.1 45.6%	2.3.2 44.0% 2.a.1 89.8%	3.4.1 94.8%	4.a.1 57.0% 4.b.1 90.9%	5.6.2 74.0% 5.a.1 19.9%	6.a.1 90.9% 6.b.1 62.2%		8.8.1 36.0% 8.8.2 71.0%	9.a.1 90.9% 9.b.1 76.7%	10.7.3 61.7%	11.6.2 99.5% 11.7.1 58.0%	12.8.1 31.2% 12.a.1 74.1%		14.c.1 22.8%	15.8.1 87.7% 15.9.1 72.8%	16.3.3 0.0%	17.8.1 98.4% 17.9.1 90.9%
1.a.2 92.2%	2.a.1 09.0%	3.5.1 56.2%	4.c.1 64.2%	5.a.2 26.4%	0.0.1 02.24		8.9.1 33.7%	9.c.1 99.3%	10.7.4 100 % 10.a.1 99.5%	11.7.2 0.0%	12.b.1 79.3%			15.a.1 43.3%	16.4.2 10.4%	17.10.1 79.8%
1.b.1 0.0%	2.b.1 10.4%	3.5.2 96.4%	4.0.1 01.2-0	5.b.1 42.5%			8.10.1 89.1%	3.0.1 33.0 0	10.b.1 48.2%	11.a.1 100%	12.c.1 95.2%			15.b.1 43.3%	16.5.1 64.8%	17.11.1 0.0%
	2.c.1 68.9%	3.6.1 94.8%		5.c.1 51.8 %			8.10.2 74.6%		10.c.1 31.9%	11.b.1 66.8%				15.c.1 0.0%	16.5.2 47.7%	17.12.1 98.6%
		3.7.1 44.0%					8.a.1 43.3%			11.b.2 57.9%					16.6.1 68.9%	17.13.1 80.1%
		3.7.2 86.0%					8.b.1 70.5%								16.6.2 0.0%	17.14.1 13.5%
		3.8.1 94.8%													16.7.1 44.8%	17.15.1 31.3%
		3.8.2 48.4%													16.7.2 0.0%	17.16.1 21.2%
		3.9.1 94.3%													16.8.1 100%	17.17.1 65.8%
		3.9.2 94.8%													16.9.1 73.1%	17.18.1 0.0%
		3.9.3 94.8%													16.10.1 0.0%	17.18.2 83.9%
		3.a.1 84.5%													16.10.2 69.4%	17.18.3 53.5%
		3.b.1 78.8%													16.a.1 29.0% 16.b.1 25.4%	17.19.1 99.3%
		3.b.2 90.9% 3.b.3 9.8%													10.0.1 23.4%	17.19.2 72.9 %
		3.c.1 86.0%														
		3.d.1 100%														
		3.d.2 42.7%														
															Dov	vnload CSV
										1						A 11- 11
										Legends	0-25%	6 = 25-509	6 50-75	i% = 75-10	JU% No	Applicable

Availability of disaggregated data

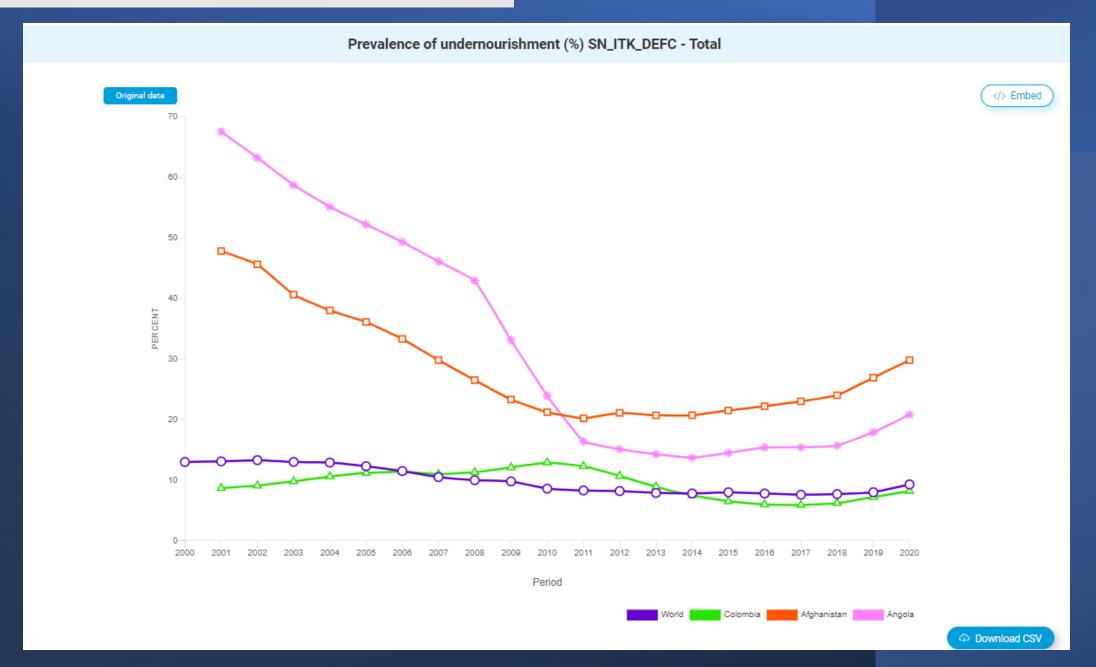
Availability of disaggregated data for Any type of disaggregation for World (total) by SDG regions and by all goals and indicator

Data for at least one year since 2015

</> Embed

	2 ZERD HUNDER	3 GOOD HEALTH	4 QUALITY EDUCATION	5 COUALTY	6 CLEAN WATER AND SANSTATION	7 ATTORNALE AND CLEAN DICEOY	8 DECEMENT WEEK AND ECONOMIS GROWTH	9 MEESTER IMPORTED IN A PRO-INFORMATION IN THE STRUCTURE	10 HEQUALITIES	11 SUSTAINABLE COTIES A DE COMMUNITIES	12 SISPONSIBILE ORIGINATION AND PRODUCTION	13 ELIMATE ACTION	14 snawwer	15 OHEAD	16 PEAS, JUSTICE AND STRONG INSTITUTIONS	17 PARTNESSAR
1.1.1	2.1.1	3.1.1	4.1.1	5.1.1	6.1.1	7.1.1	8.1.1	9.1.1	10.1.1	11.1.1	12.1.1	13.1.1	14.1.1	15.1.1	16.1.1	17.1.1
1.2.1	2.1.2	3.1.2	4.1.2	5.2.1	6.2.1	7.1.2	8.2.1	9.1.2	10.2.1	11.2.1	12.2.1	13.1.2	14.2.1	15.1.2	16.1.2	17.1.2
1.2.2	2.2.1	3.2.1	4.2.1	5.2.2	6.3.1	7.2.1	8.3.1	9.2.1	10.3.1	11.3.1	12.2.2	13.1.3	14.3.1	15.2.1	16.1.3	17.2.1
1.3.1	2.2.2	3.2.2	4.2.2	5.3.1	6.3.2	7.3.1	8.4.1	9.2.2	10.4.1	11.3.2	12.3.1	13.2.1	14.4.1	15.3.1	16.1.4	17.3.1
1.4.1	2.2.3	3.3.1	4.3.1	5.3.2	6.4.1	7.a.1	8.4.2	9.3.1	10.4.2	11.4.1	12.4.1	13.2.2	14.5.1	15.4.1	16.2.1	17.3.2
1.4.2	2.3.1	3.3.2	4.4.1	5.4.1	6.4.2	7.b.1	8.5.1	9.3.2	10.5.1	11.5.1	12.4.2	13.3.1	14.6.1	15.4.2	16.2.2	17.4.1
1.5.1	2.3.2	3.3.3	4.5.1	5.5.1	6.5.1		8.5.2	9.4.1	10.6.1	11.5.2	12.5.1	13.a.1	14.7.1	15.5.1	16.2.3	17.5.1
1.5.2	2.4.1	3.3.4	4.6.1	5.5.2	6.5.2		8.6.1	9.5.1	10.7.1	11.5.3	12.6.1	13.b.1	14.a.1	15.6.1	16.3.1	17.6.1
1.5.3	2.5.1	3.3.5	4.7.1	5.6.1	6.6.1		8.7.1	9.5.2	10.7.2	11.6.1	12.7.1		14.b.1	15.7.1	16.3.2	17.7.1
1.5.4	2.5.2	3.4.1	4.a.1	5.6.2	6.a.1		8.8.1	9.a.1	10.7.3	11.6.2	12.8.1		14.c.1	15.8.1	16.3.3	17.8.1
1.a.1	2.a.1	3.4.2	4.b.1	5.a.1	6.b.1		8.8.2	9.b.1	10.7.4	11.7.1	12.a.1			15.9.1	16.4.1	17.9.1
1.a.2	2.a.2	3.5.1	4.c.1	5.a.2			8.9.1	9.c.1	10.a.1	11.7.2	12.b.1			15.a.1	16.4.2	17.10.1
1.b.1	2.b.1	3.5.2		5.b.1			8.10.1		10.b.1	11.a.1	12.c.1			15.b.1	16.5.1	17.11.1
	2.c.1	3.6.1		5.c.1			8.10.2		10.c.1	11.b.1				15.c.1	16.5.2	17.12.1
		3.7.1					8.a.1			11.b.2					16.6.1	17.13.1
		3.7.2					8.b.1								16.6.2	17.14.1
		3.8.1													16.7.1	17.15.1
		3.8.2													16.7.2	17.16.1
		3.9.1													16.8.1	17.17.1
		3.9.2													16.9.1	17.18.1
		3.9.3													16.10.1	17.18.2
		3.a.1													16.10.2	17.18.3
		3.b.1													16.a.1	17.19.1
		3.b.2													16.b.1	17.19.2
		3.b.3														
		3.c.1														
		3.d.1														

Compare trends for different areas



Menu of Advanced Access options + convenient links to authoritative SDG indicator information and important additional resources.

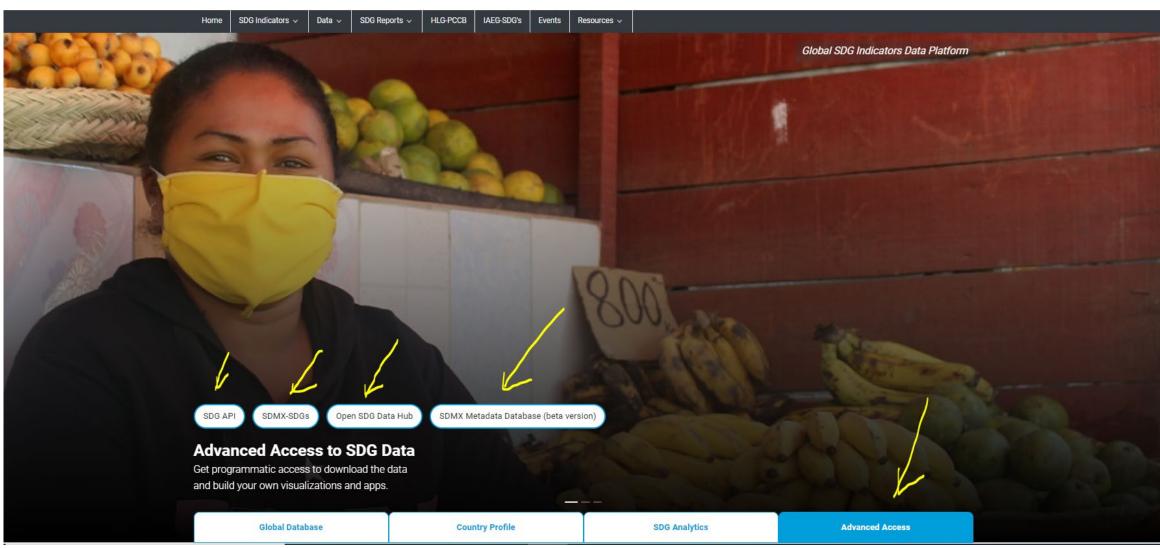




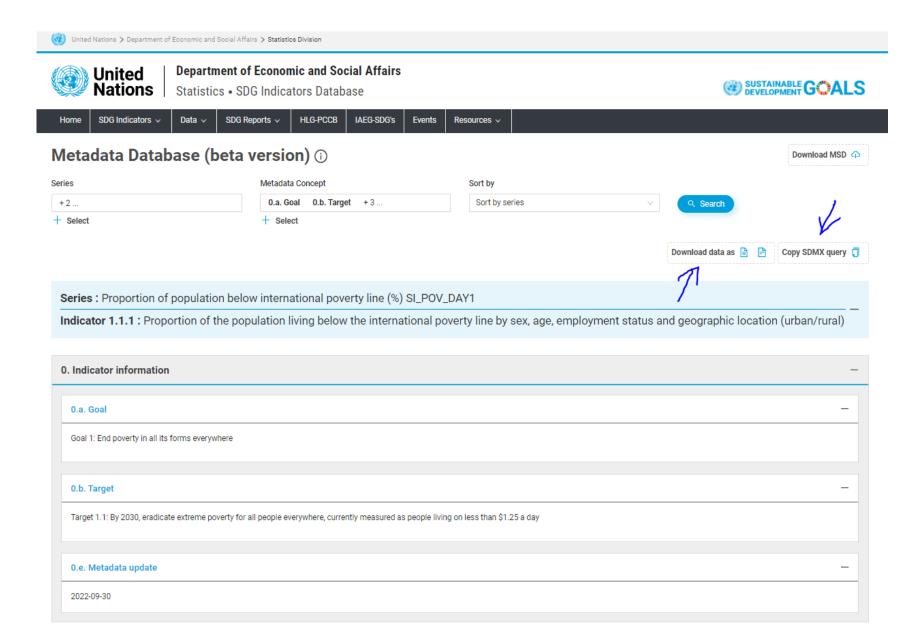
Department of Economic and Social Affairs

Statistics • SDG Indicators Database





NEW! Metadata database = metadata in machine-readable format





THANK YOU!

